READ IOWA HISTORY

STUDENT MATERIALS

Identity

LESSON PLAN FOR SUPPORTING QUESTION

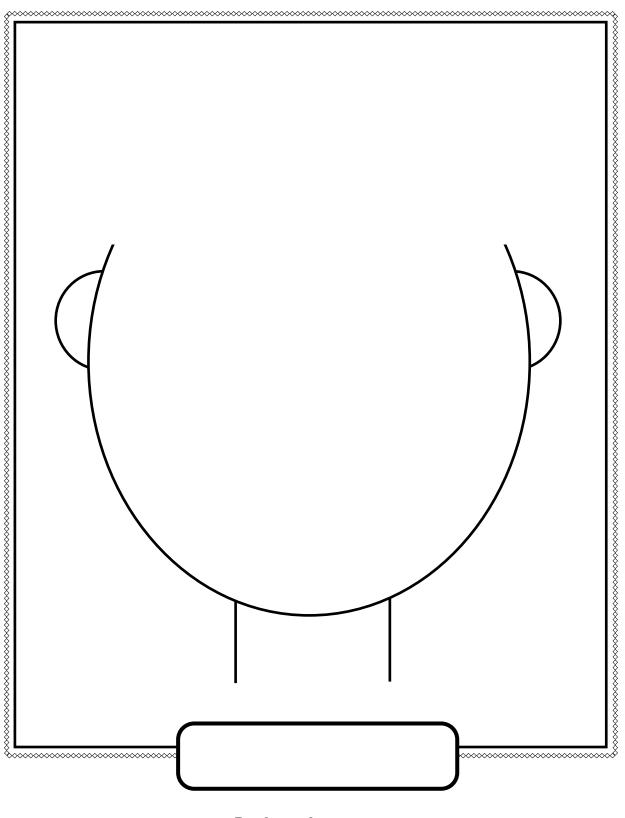
What artifacts help tell a person's story?





KINDERGARTEN

Self Portrait



This is me!

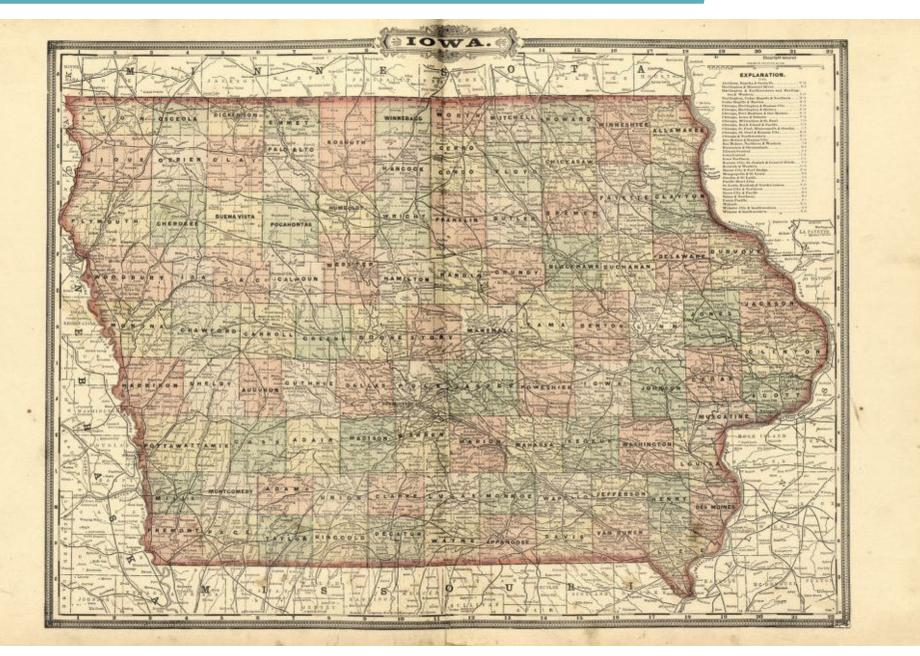
Children Waiting in Line for Water in Yauco, Puerto Rico, January 1942

PRE-LESSON ACTIVITY



These children are waiting in line for water from the faucet in Yauco, Puerto Rico, in 1942. Courtesy of Library of Congress, Delano, Jack, "Children getting water from the faucet in the slum area in Yauco, Puerto Rico," January 1942

Map of Iowa, 1892

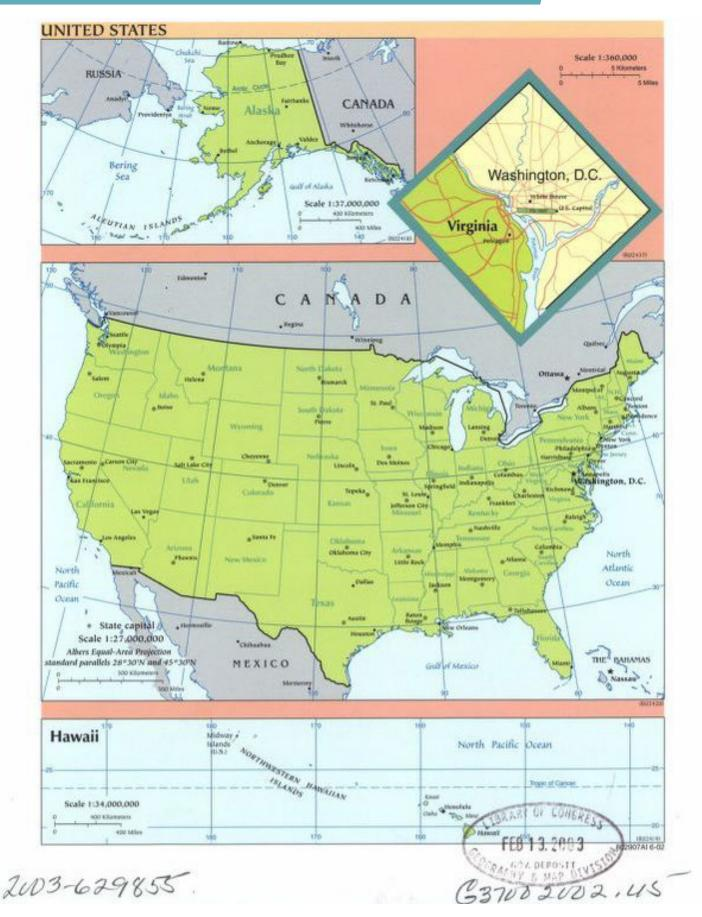


Courtesy of Library of Congress, Bourquin, F, "Plat book of Chickasaw County, Iowa : drawn from actual surveys & county records," North West Publishing Co., 1892

PART 1

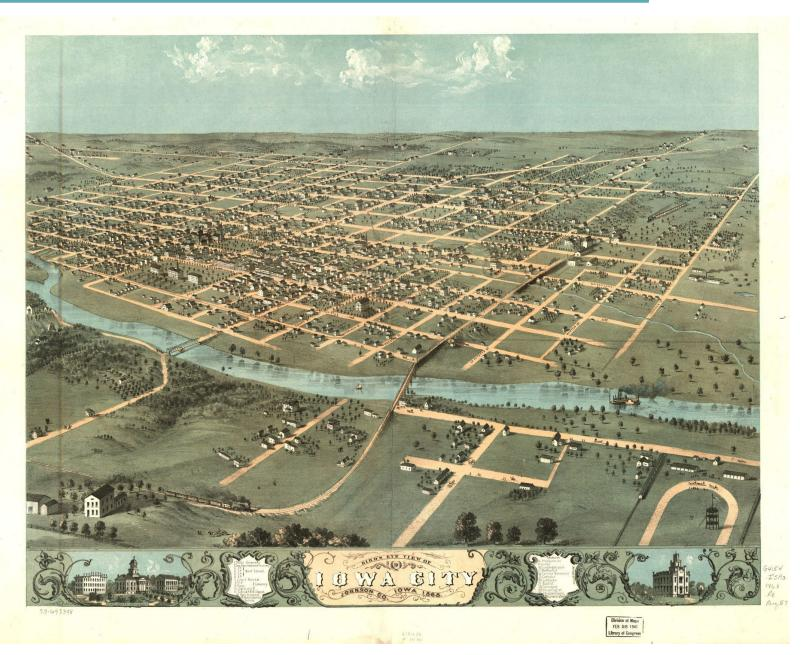
Map of the United States, 2002

PART 1




Courtesy of Library of Congress, "United States," Central Intelligence Agency, 2002

Bird's Eye View of Iowa City, Johnson Co., Iowa, 1868



Courtesy of Library of Congress, Ruger, A., "Bird's eye view of Iowa City, Johnson Co., Iowa 1868.," 1868

Geography Lesson at Lakeview Project School in Arkansas, December 1938



This photograph shows African-American children looking at a globe to find where they live in Arkansas. They are doing this during a geography lesson at Lakeview Project School in 1938. Courtesy of Library of Congress, Lee, Russell, "Geography lesson. Lakeview Project school. Arkansas," December 1938


Name _____



I Think What are you thinking?	I Wonder What questions do you have about the image?

Name _____

This is me on the map of



Children Playing with Barbie Dolls in the Bronx Borough of New York City, 1970



In this photograph, these children are playing with Barbie dolls. The children live in the Bronx, which is the northernmost of the five boroughs of New York City. Courtesy of Library of Congress, Vergara, Camilo J., "1148 Longwood Ave, Bronx, 1970," 1970

Family Living on Natchez Trace Project near Lexington, Tennessee, March 1936



This photograph shows a family living in Lexington, Tennessee, on the Natchez Trace Project near Natchez Trace State Park. The name originally applied to a series of trails and paths that originated with animal migration routes and American Indian trade and travel routes. *Courtesy of Library of Congress, Mydans, Carl, "[Untitled photo, possibly related to: Baby girl of family living on Natchez Trace Project, near Lexington, Tennessee]," March 1936*

Children Fishing in Rhode Island along Bonnet Shores, August 20, 1979



This photograph shows the Hoey children in Rhode Island along Bonnet Shores. The children are shown enjoying fishing, boating and biking. Courtesy of Library of Congress, Horenstein, Henry, "Hoey family, yard, general views, Bonnet Shores, Rhode Island," 20 August 1979

Name_____



I See What do you see in the image?	I Think What are you thinking?	I Wonder What questions do you have about the image?

"News About You - History Box" Essay from *The Goldfinch*

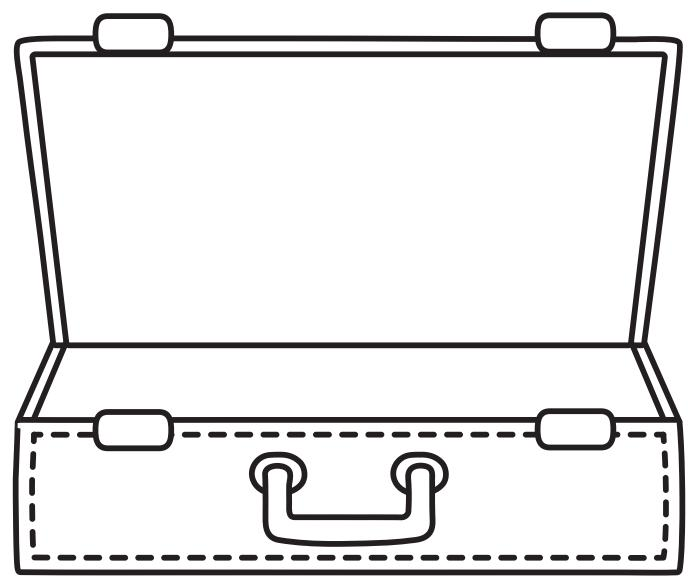
History Box

Think of some of the important objects in your life. Perhaps you treasure an autographed baseball or a "straight-A" report card. What kind of everyday stuff is important in your life? A copy of your local newspaper gives movie listings. A bus ticket tells where you've been. Gather some of these objects and put them in any kind of container to make a history box. Remember to collect things that record your life, your personality, and your achievements. Add to the history box each year to continue your life's story.

Illustration by Mary Moye-Rowley Stories by Amy Ruth

Artifacts That Tell My Story


These are my artifacts that help tell my story.



Name _____

Portrait Frame Worksheet

This is ______.



The City of New			No. of Certifica
Department of He	CERTIFICATE AND		A REAL PROPERTY OF THE REAL PR
		RECORL	OF BIRTH
Name of Child	BESSIE BLAND		
Sex	FEMALE	Father's Occupation	
Color	P Las RITE	Mother's	Iron finisher
	WHITE	Name	Rose Hannah Bland
Date of Birth	JANUARY 7, 1899.	Mother's Name before Marriage	Rose Hannah Mooney
Place of Birth (Street and No.)	596 Lexington Avenue	Mother's Residence	448 West 28th St.
Father's Name	Andrew Fland	Mother's Birthplace	New York City
Father's Residence	448 West 28th Street	Mother's Age	17 years
Father's Birthplace	Ireland	Number of previous Children	none
Father's Age	22 years	How many now living (in all)	one
I, the undersi- stated in said certifies	The second se	he above birth and ledge, information	I am personally cognizant thereof; and that all the fac and belief.
	Signatu		
		P. M11	1er,
	in a state of the second second	Residence,	596 Lexington Av.,
DATE OF REPORT	January 12, 1899.	-	

This is a birth certificate for a baby girl named Bessie Bland who was born in New York City. This is the original document with important information about the baby's birth and parents. *Courtesy of Library of Congress, Hine, Lewis Wickes, "Birth certificate in the State of New York. Location: New York (State)," ca. 1913*

PART 3

TEACHING WITH PRIMARY SOURCES

Birth Certificate of Bessie Bland in New York, ca. 1913

New York, May 6, 1915.

A Transcript from the Records of the Births reported to the Department of Health of The City of New York.

The City of New York, Department of Health.

STATE HISTORICAL Society of Iowa

> No. of Certificate 1906

State Of New York. Certificate and Record of Birth Of

01

Name of Child <u>BESSIE BLAND</u>

Sex	Female	Father's Occupation	Iron finisher
Color	White	Mother's Name	Rose Hannah Bland
Time of Birth	January 7, 1906	Mother's Name before Marriage	Rose Hannah Rooney
Place of birth	596 Lexington Ave	Mother's Residence	446 West 28th Street
Father's Name	Andrew Bland	Mother's Birthplace	New York City
Father's Address	446 West 28th Street	Mother's Age	17 years
Father's Birthplace	Ireland	Number of other children	none
Father's Age	20 years	How many now living (in all)	one

I, the undersigned, hereby certify that I attended professionally at the above birth and I am personally cognizant thereof; and that all the facts stated in said certificate of birth are true to the best of my knowledge, information and belief.

Signature, P. Miller

Residence, 596 Lexington Ave

Date of Report, January 12, 1906.

EUGENE W. SCHEFFER Secretary, Board of Health City of New York

A True Copy, *S. W. Wynne M.D.* [signature] Assistant Registrar. Climbing the family tree Find the history in your family!

EOPLE

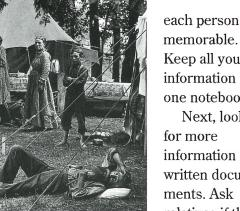
he Mather family (to the right) is having fun on a camping trip near the Cedar River in the mid-1890s. The man

on the ground

is William (Will) Mather. In 1851, when he was five years old, the Mather family moved to Springdale, Iowa from Ohio. Will liked to brag that he was the first to arrive at the family's new farm. He ran ahead of the wagons, driving a small herd of cattle.

And who is the baby sitting on her father's knee with an older sister? That's Jeanne — a future genealogist (jean-ee-AH-low-jist). Genealogists try to identify all of their relatives, sometimes creating family trees that show family relationships. Some family trees go back for hundreds of years! During her lifetime, Jeanne Mather Lord recorded thousands of family stories.

It's easy to be your family's genealogist if you like detective work. Start by interviewing older relatives. Write down all the names mentioned, the towns in which their relatives lived, and the stories that make



memorable. Keep all your information in one notebook. Next, look

for more information in written documents. Ask relatives if they

have items like death and birth notices and birth and marriage certificates. Copy this information in your notebook.

Written documents can be tricky because of misspellings and mix-ups. Genealogists have to interpret the information they find because of this.

Some relatives are extremely hard to find. It may also be hard to track family roots if you're part of a nontraditional family unit. Remarried and adopted relatives are also challenging. As families blend together, some names disappear.

Try to keep your family's history up to date by recording new information, such as births and deaths. in your notebook. As an official genealogist, your work is never done!

> interpret — try to explain the meaning of something


6 The Goldfinch



Name _____

Unique to Me Worksheet

This makes me unique because ______.



NEWS ABOUT YOU



It's the year 2050. A movie producer decides to make a movie of your life. You probably could *tell* the producer about your childhood in Iowa, but could you show what it was like growing up in the 1990s? Yes, but only if you prepare now! Start by completing the following activities that document your personal history. P.S. Fifty years from now when a movie producer or grandchild comes knocking on your door, you'll be ready to show them pieces of history!

Time for a Timeline

Just like history, your life is made up of many stories. Make a personal timeline to get a better look at these stories. Here's how. Tape pieces of paper together into a long sheet. In the middle of the page draw a long horizontal line. Divide the line into equal sections. Assign each section a year, starting with your birth year.

Write and draw a few important things that happened each year. You may want to include statewide events. too. For instance, you may have gotten a cool new bike and found a stray cat in 1994 — the year Governor Terry Branstad was elected governor of Iowa for the fourth time in a row!

When each year ends, add another piece of paper and update your stories!

The Goldfinch

crapbooks: History's Savings Accounts

A scrapbook is like a savings account where you deposit things that are important to you. Iowans have used scrapbooks to save comic strips, poems, greeting cards, photographs, and dried flowers. Today, some Iowans' scrapbooks are stored in the State Historical Society archives for safekeeping.

To make your scrapbook, pick themes that illustrate who you are and what you're all about - school, sports, family, hobbies, best friends. Buy a scrapbook, or make one by stapling paper together in a booklet. Now start filling it with your stuff. Write the date and a brief explanation next to each item.

archives — where historical

documents are kept

INALLE	Ν	а	m	le
--------	---	---	---	----

Lesson Summative Assessment

Draw and label three things people use that help tell a story about ourselves.
