

Government, Democracy and Laws

STATE HISTORICAL SOCIETY OF IOWA



TEACHER MANUAL

Table of Contents

| Goldie's History Kit | |
|---|----|
| Introduction and Instructions | 3 |
| Read Iowa History | |
| Introduction to Read Iowa History | |
| Compelling and Supporting Questions | |
| Standards and Objectives. | |
| Background Essay | |
| Pre-Lesson Activity 1: Introducing Founding Documents | |
| Document, Founding Documents | 13 |
| Worksheets, Close Reading Strategy | 14 |
| Pre-Lesson Activity 2: Think Like Cards & Question Formulation Technique | 17 |
| Worksheet, George Mason | 19 |
| • Think Like Cards | |
| Part 1: The Great Law of Peace and the Iroquois Confederacy | |
| • Video, "The Great Law of Peace" Video about Injunuinty | |
| Worksheet, Analyze a Video | |
| Worksheet, Check for Understanding | |
| Part 2: Investigate and Research Founding Documents | |
| Image, Independence Hall in Philadelphia, Pennsylvania | |
| Document, Declaration of Independence | |
| Document, U.S. Constitution | |
| Document, Preamble to the U.S. Constitution | |
| Document, Bill of Rights in the U.S. Constitution | |
| Part 3: State of lowa's Constitution | |
| Document, "Iowa's Constitution" Essay in <i>The Goldfinch</i> | |
| Worksheet, lowa's Constitution | |
| Part 4: Comparing Preambles of Iowa and U.S. Constitutions | |
| Document, Preamble to the U.S. Constitution | |
| Document, Preamble to the lowa Constitution | |
| Worksheet, Venn Diagram | |
| Lesson Summative Assessment | |
| Worksheet, Lesson Summative Assessment | |
| Vocabulary List | |
| Additional Resources | |
| Read Aloud Activity | 51 |
| Book: The Constitution Decoded: A Guide to the Document that Shapes Our Nation | |
| • Book: The U.S. Constitution: Why It Matters to You | |
| Book: Equality's Call: The Story of Voting Rights in America | |
| • Book: Rescuing the Declaration of Independence: How We Almost Lost the Words that Built America. | |
| Book: Unite or Die: How Thirteen States Became a Nation | |
| | |
| History Mystery Activity | |
| History Mystery Instructions | |
| History Mystery Objects | |
| History Mystery Worksheet | |
| Think Like Activity | |
| • Think Like Instructions | |
| • Think Like Cards | 77 |
| Charts: Iowa Core Standards for Social Studies & Literacy | 84 |
| Government, Democracy and Laws Kit Inventory | |

GOLDIE'S HISTORY KIT INTRODUCTION

Instructions

What is a Goldie's History Kit?

This Goldie's History Kit is designed by the State Historical Society of Iowa for elementary-level educators to instruct about government, democracy and laws. It includes the corresponding Read Iowa History lessons and educational components that have been tested and vetted as part of the State Historical Society of Iowa's Goldie's Kids Club that focus on literacy, visual literacy and Iowa history. There are detailed instruction to assist educators to incorporate these activities in a classroom. This kit also was developed to reflect the Iowa Core Social Studies and Literacy Standards. **Goldie's Kids Club** is a free program developed by the State Historical Society of Iowa to introduce children aged 12 and under to Iowa history – starting with Goldie, the eastern goldfinch, which is the state bird.

What's Included

Read Iowa History

 Structured lesson plans integrating primary sources and literacy skills

Read Aloud

- 4 books to read aloud to students
- Text-dependent questions

History Mystery

 Students investigate objects from the State Historical Museum of Iowa collection

Think Like... Cards

 Cards featuring prominent lowans in history to integrate with lesson plans

Read Iowa History

Read Iowa History is a curriculum project that provides elementary-level educators with primary source lessons that are directly tied to key literacy skills and the <u>State Historical Society of Iowa's Primary Source Sets</u>. These lessons provide structured lesson plans that integrate social studies and literacy with accompanying worksheets and hands-on activities to promote the use of primary sources at an elementary level.

Read Aloud

This Goldie's History Kit provides four books related to government, democracy and laws. This read aloud activity combines literacy and lowa history, and offers text-dependent questions to facilitate discussion around the book.

History Mystery

History Mystery is designed to challenge students to use their skills of deduction, observation and critical thinking to identify the multiple artifacts included in this activity. All objects are from the State Historical Museum of lowa's collection, providing students with a unique opportunity to interact with museum artifacts from their own classrooms. Individual students or small groups will work as "history detectives" to figure out the nature of the object, its use and its relationship to the theme through the use of photographs and videos.

Think Like... Cards

The "Think Like..." activity includes a set of cards to encourage students to think about history through multiple perspectives. The cards include questions for students to use to guide their process of understanding of government, democracy and laws from different points of view. Every kit includes five universal cards (geographer, economist, journalist, economist and political scientist) and two additional ones related directly to the topic. Each card provides background information about a notable lowan to provide a direct lowa history connection.

GOLDIE'S HISTORY KIT INTRODUCTION

Instructions

How To Use The Kit

This kit is designed to provide structured lessons and supplemental activities to educators with the freedom to decide what options are best for their classrooms and best fit into their curriculum. Educators are encouraged to first explore the manual and its four main elements (Read Iowa History, Read Aloud, History Mystery and Think Like... cards) to design a lesson for students that will fit their needs. Educators are welcome to alter any lesson plans, worksheets and assessments in the kit. Each of the four main sections include detailed instructions and suggested formats on how to use each section individually or interchangeably. Below are some suggested recommendations and tips to navigate the manual and activities.

Begin with Read Iowa History

The Read Iowa History lesson plans are structured and provide a more defined outline for integrating primary sources in the classroom. You can use the primary source lesson plans in the order provided, or however you see fit. Read Iowa History - as all four components - has background information, a materials list, easily reproduceable worksheets and instructions to prepare your lesson.



W Goldie's History Kit Connection: There are Goldie icons in Read Iowa History to highlight connections that you could integrate with an activity from Read Aloud, History Mystery or the Think Like... cards activity.

Read Aloud, History Mystery & Think Like... Cards

These three components can be used as a separate lesson or you can integrate an element of an activity to Read lowa History to provide more hands-on experience within the lesson. At the beginning of each of these sections in the manual, there are detailed introductions to highlight what is needed for that section (i.e. books are used for Read Aloud, photos and videos with History Mystery) and suggested formats to guide the sections. For Read Aloud, this includes additional information about the book and historical context. For History Mystery, this includes different formats to assist in the activity depending on time constraints and detailed information about each object, as well as a worksheet and questions to help students identify each object and its historical significance. Think Like... cards also provide instructions, and of the three, can be a much more flexible activity that can be integrated into a more structured lesson plan.

Additional Digital Access

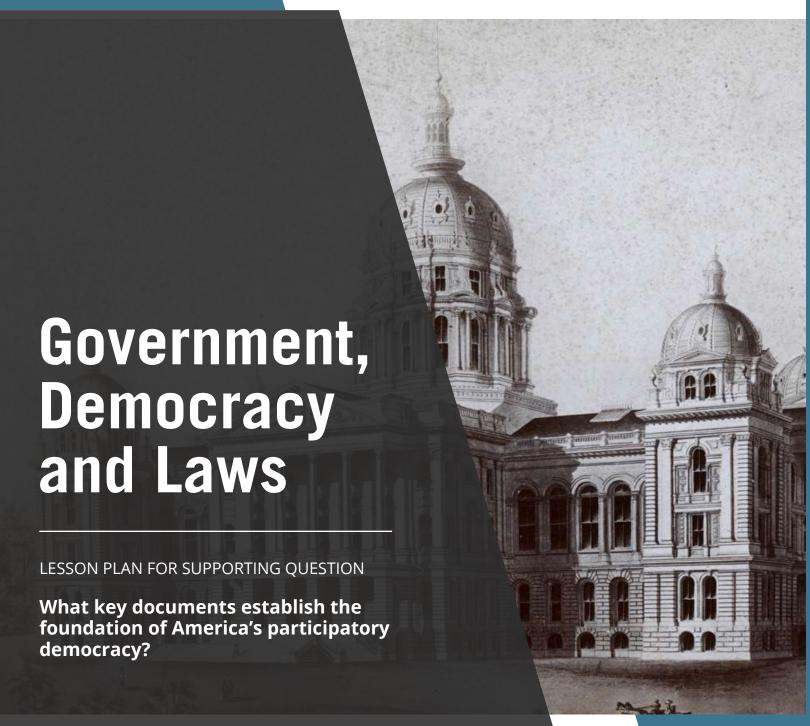
Some elements of the kit will need to be digitally accessed. There is a USB flash drive in the kit box. It includes a digital version of this manual, worksheets, photographs and video for History Mystery and some optional supplemental materials. This content also is available on a Google Drive folder, where materials can be downloaded.

Register for Free Goldie's History Kit Merchandise

Receive Goldie's History Kit merchandise by submitting your contact information to the online form.

READ IOWA HISTORY

EDUCATOR MATERIALS



5[™] GRADE



Introduction to Read Iowa History

About Read Iowa History

Through the Library of Congress Teaching with Primary Sources grant, the State Historical Society of Iowa developed Read Iowa History — free, downloadable K-5 lesson plans to build and develop reading and critical thinking skills with primary sources in the classroom.

Primary sources (from the digital **Primary Source Sets collection**) are used to help students learn from multiple perspectives, develop primary source-based claims and evidence, and to interpret documents and images of the past. These lessons were developed with the lowa Core Social Studies and Literacy Standards. Each unit includes ready-to-use source material, worksheets, educator lesson plans and assessment tools and activities. You, the educator, are encouraged to explore the unit, and use materials as you see fit for your students. You are welcome to alter lesson plans, worksheets and assessments to best align with their curriculum.

Please check out the **Primary Source Sets toolkit** to learn more about using primary sources in the classroom.

What's Included

Educator Materials

Sources are accompanied by an educator lesson plan. This plan includes: the unit compelling question, unit supporting question, objectives, background information, vocabulary lists or cards, a materials list, instructions and Goldie's History Kit Connections (see below). There also is a "formative assessment" to wrap up each part of the unit and to check for comprehension. You are welcome to use the activities that are suggested or create your own.



Goldie's History Kit Connection: A Kit Connection is designated with the Goldie icon, as seen on the left. This signals there is an opportunity in the Read Iowa History lesson plan to integrate another element of the kit. This could include a Think Like... card, a storybook or a History Mystery object.

Student Materials

Many of the unit instructions are accompanied by a worksheet that can be copied and distributed to students as they analyze the primary source(s) to assist in their application and comprehension. These worksheets are optional but may provide a structure for students to think critically about the primary sources they are analyzing. These student worksheets are available on the USB flash drive and in the **Google Drive folder** for easiest reproduction.

Formative Assessments, Lesson Summative Assessment and Scoring Options

The formative assessments, lesson summative assessment and possible scoring options allow you to evaluate how students comprehend and

WE. THE PEOPLE OF THE STATE OF LOWA.

gadepol to the Superine Being for the blying hither energy of and fellow one dependence or Will for a continuation of the state of the most by the name of the State of Secretaria he hundred government; by the name of the State of Secretaria he hundred by the state of the main channel of the winter state of the main channel of the winter of the winter of the main channel of the winter of the winter of the main channel of the winter of the winter of the main channel of the winter of the wi

CONSTITUTION

Courtesy of lowa Secretary of State, "Constitution of the State of lowa," 1857

apply the knowledge they learned from the individual primary source activities. Assessment instructions, example worksheet(s) and possible scoring options are located at the end of this Read Iowa History section. Reproduceable assessment worksheets also are available on the USB flash drive and **Google Drive folder**.

Government, Democracy and Laws

5th Grade

Overview

The Declaration of Independence, the U.S. Constitution, and the Bill of Rights are central to how the United States presents itself to its own people and to the world. They have been copied by many emerging democracies around the world and show remarkable resilience over the 250 years since their adoption.



Unit Compelling Question

Why aren't all rules good rules?



Unit Supporting Question

What key documents establish the foundation of America's participatory democracy?

Table of Contents

| Compelling and Supporting Questions | 8 |
|--|----|
| Standards and Objectives | 9 |
| Background Essay | 10 |
| Pre-Lesson Activity 1: Introducing Founding Documents | |
| Document, Founding Documents | 13 |
| Worksheets, Close Reading Strategy | |
| Pre-Lesson Activity 2: Think Like Cards & Question Formulation Technique | 17 |
| Worksheet, George Mason | 19 |
| Think Like Cards | |
| Part 1: The Great Law of Peace and the Iroquois Confederacy | |
| • Video, "The Great Law of Peace" Video about Injunuinty | |
| • Worksheet, Analyze a Video | |
| Worksheet, Check for Understanding | |
| Part 2: Investigate and Research Founding Documents | |
| • Image, Independence Hall in Philadelphia, Pennsylvania | |
| Document, Declaration of Independence | |
| • Document, U.S. Constitution | |
| • Document, Preamble to the U.S. Constitution | |
| • Document, Bill of Rights in the U.S. Constitution | |
| Worksheet, Be an Image Detective! | |
| Part 3: State of Iowa's Constitution | |
| • Document, "lowa's Constitution" Essay in <i>The Goldfinch</i> | |
| Worksheet, Iowa's Constitution | |
| Part 4: Comparing Preambles of Iowa and U.S. Constitutions | |
| • Document, Preamble to the U.S. Constitution | |
| • Document, Preamble to the Iowa Constitution | |
| Worksheet, Venn Diagram | |
| Lesson Summative Assessment | |
| Worksheet, Lesson Summative Assessment | |
| Vocabulary List | 49 |
| Additional Resources | 50 |

Compelling and Supporting Questions

5th Grade

How to Apply Read Iowa History Lessons to Other Primary Sources

The origin of Read Iowa History lessons stem from the <u>Primary Source Sets</u>, which are a collection of primary sources that focus on a topic and are structured under a compelling question and multiple supporting questions (typically three). Five or six primary sources are used to address and help students answer a single supporting question. Read Iowa History takes one supporting question, the primary sources addressing that question and instructions (divided into parts) to integrate these primary sources in the classroom through different activities.

These lessons, instructions, worksheets, tools and assessment suggestions can be applied to all of the K-5 **Primary Source Sets**.



Unit Compelling Question

The compelling question drives students to discuss, inquire and investigate the topic of a unit of understanding.

Why aren't all rules good rules?



Unit Supporting Questions

Supporting questions scaffold instruction to help students answer the compelling question. Their aim is to stimulate thought, to provoke inquiry and spark more questions. The supporting question that is highlighted above is the question that was used in this Read Iowa History. The **bolded** question below is the supporting question for this Read Iowa History unit.

- 1) What key documents establish the foundation of America's participatory democracy?
- 2) How are laws created?
- 3) How can laws be changed to guarantee human rights?



Read Iowa History: Right to Vote

This Read Iowa History lesson addresses "Why aren't all rules good rules?" and "What key documents establish the foundation of America's participatory democracy?" and includes lesson plans, worksheets, suggested assessments and other tools.

Standards and Objectives

| Iowa Core Social Studies Standards | | |
|------------------------------------|---|--|
| No. | Standard | |
| SS.5.2. | Use supporting questions to help answer the compelling question in an inquiry. | |
| SS.5.3. | Determine the credibility of multiple sources. | |
| SS.5.4. | Identify evidence that draws information from multiple perspectives and sources in response to a compelling question. | |
| SS.5.24. | Explain probable causes and effects of historical developments. | |
| SS.5.25. | Develop a claim about the past and cite evidence to support it. | |

| Iowa Core Literacy Standards | | |
|------------------------------|--|--|
| No. | Standard | |
| RI.5.2 | Determine two or more main ideas of a text and explain how they are supported by key details; summarize the text. | |
| RI.5.3 | Explain the relationships or interactions between two or more individuals, events, ideas, or concepts in a historical, scientific, or technical text based on specific information in the text. | |
| W.5.1 | Write opinion pieces on topics or texts, supporting a point of view with reasons and information. | |
| W.5.2 | Write informative/explanatory texts to examine a topic and convey ideas and information clearly. | |
| W.5.8 | Recall relevant information from experiences or gather relevant information from print and digital sources; summarize or paraphrase information in notes and finished work, and provide a list of sources. | |
| W.5.9 | Draw evidence from literary or informational texts to support analysis, reflection, and research. | |

Objectives

- I can analyze sources: images, documents, video and texts.
- I can identify and organize evidence that is relevant to the supporting and compelling questions.
- I can answer the supporting question with evidence and reasoning.
- I can explain probable causes and effects of historical developments.

READ IOWA HISTORY INTRODUCTION

Background Essay

Utilize this background essay, in whole or in parts, with students to provide further context and understanding government, democracy and laws. You can read it aloud to students, utilize excerpts and introduce the vocabulary words. The essay is also referenced in parts of this Read Iowa History to assist students in their interpretation and analysis of primary sources.

From its creation, the United States was different from its European predecessors. Its people were not united by a common heritage, ethnicity or even language. It was then, as it is now, a diverse nation of immigrants. What united it was a radical belief of the time, that "all men are created equal," and that a free people could govern themselves and not descend into anarchy and chaos. For centuries, European nations had monarchs and aristocracies to maintain order and stability from generation to generation. The United States declared that its people would be governed only by their elected representatives. This belief in democracy, as one British commentator observed, created in the United States "a nation with the soul of a church," united by a common belief.

Framework of U.S. Democracy

Three documents have been central to the essence of this perception. The Declaration of Independence was drafted by the Second Continental Congress in 1776 in Philadelphia to explain and justify why the colonies were separating themselves from the domination of Great Britain. Delegates from 13 colonies along the Atlantic Coast sent delegates to the convention in Philadelphia. They approved a resolution to separate themselves from Great Britain and appointed a committee of five men to draft an explanation to the world why the colonies were taking this step.

The committee chose Thomas Jefferson of Virginia to write the original draft. He began with an explanation of why governments are established and then moved on to the injustices the colonies had endured by Parliament and the king. The document ends with the declaration that the colonies were from now on free from British rule. It was approved by the Continental Congress on July 4, America's Independence Day. It declares that "all men are created equal and endowed by their Creator with certain inalienable **rights**." The nation has never fully lived up to that bold statement in practice, but it is the measure against which perceived injustices are measured.

The former colonies that defeated the British Empire needed to establish some legal framework that would bind them together for certain purposes but not become as oppressive as the monarch they had just defeated. At first, the **Articles of Confederation** provided a weak central government but pressure for a stronger authority developed quickly. In 1787, delegates to a Constitutional Convention began meeting to strike a balance between responsibilities left to the states and those delegated to the **federal government**.

Like the Declaration of Independence, the **U.S. Constitution** begins with a preamble that sets forth its purpose — "to form a more perfect union." Federal authority is divided into three branches: the legislative branch that makes the laws; the executive that administers the laws; and the judicial that interprets the laws in cases of conflict. Central to the **U.S. Constitution** is the concept of checks and balances. Each branch has some authority to curb undue power exercised by the other two branches. Some duties were specifically delegated to the **federal government** and some specifically reserved to the states. The Convention specified that the plan would go into effect when nine states approved it. New Hampshire was the ninth in 1788, and Rhode Island was the last in 1790. George Washington was elected as the first president in 1788.

Ever concerned that the **federal government** could abuse the **rights** of the people as the colonists felt Great Britain had done, Congress proposed a series of **amendments** to the **U.S. Constitution** that specifically spelled out restrictions on the **federal government**. The first 10 **amendments** to the **U.S. Constitution** are called the **Bill of Rights**, including the **First Amendment**, which states that individuals shall have the right to freedom of speech,

Background Essay continued

religion, the press and assembly and the right to petition the government.

These three documents are central to how the United States presents itself to its own people and to the world. They have been copied by many emerging democracies around the world and show remarkable resilience over the 250 years since their adoption.

Vocabulary Words

- Amendment
- Articles
- Bill of Rights
- Constitution
- Democracy
- Federal Government
- Founding
- Participatory Democracy
- Rights

READ IOWA HISTORY PRE-LESSON ACTIVITY 1 INSTRUCTIONS

Introducing Founding Documents



Unit Compelling Question

Why aren't all rules good rules?



Unit Supporting Question

What key documents establish the foundation of America's participatory democracy?

Overview

This pre-lesson activity will provide an opportunity for students to use the close reading strategy while focusing on literacy standards of main idea, details and summarizing, as well as understanding context of the time period. This reading passage will be a reference throughout the lesson.

Instructions

- Distribute copies of the **Founding Documents reading passage** to students.
- 2 Use the close reading strategy with students to analyze the passage. You can do this as a group or students can work independently as a formative assessment.
 - **First reading:** Read the passage carefully to gain basic understanding. What is the text mainly about? What is the main idea? Write the main idea in the top margin of the "Take Notes" worksheet. Students will highlight evidence on the passage in green.
 - **Second reading:** Read again and dig deeper. What are the big ideas that connect to the main idea? Students will highlight evidence on the passage in yellow and write them on the worksheet.
 - Third Reading: Read again and dig for details. What are the details for your big ideas? Students will highlight evidence on the passage in red and write them on the worksheet.
 - Fourth Reading: Students will read the passage one more time to summarize their thinking. They will then summarize the passage in five to seven sentences using their main idea and details they collected on the worksheet to determine key concepts and ideas. Students will write the summary on the Summary of Passage worksheet.
- Students will refer back to this reading passage throughout the Read lowa History to focus on different aspects.



🤎 **Goldie's History Kit Connection:** To continue the introduction to the founding documents, refer to either *The Constitution Decoded: A Guide to the Document that Shapes Our Nation* or *The U.S.* Constitution: Why It Matters to You. Read either book and discuss the questions.

4 Formative Assessment: Use this activity as a formative assessment if you decide to have students complete this on their own. If students have not used this strategy or procedure before, you can use the worksheets as a modeling experience to teach the close reading strategy.

Materials

- Founding documents reading passage
- Three worksheets: Close **Reading Strategy, Take** Notes about Passage. **Summary of Passage**

Founding Documents

The founding documents of the United States of America are: the U.S. Constitution, the Declaration of Independence and the Bill of Rights.

The Declaration of Independence

The Declaration of Independence is one of the most important documents in the history of the United States. It was an official act taken by all 13 American colonies in declaring independence from Great Britain. People in the colonies were unhappy that they did not have a say in their government and still had to pay taxes. The Stamp Act of 1765 collected taxes on paper goods like legal documents, newspapers, and playing cards. In one act of protest, men dumped the cargo of a ship full of British tea into Boston Harbor in 1773; this is now called the Boston Tea Party. In 1775, the colonists went to war with Great Britain. The war between the colonies and Great Britain was called the American Revolutionary War from 1775-1783.

The Constitution

The Constitution of the United States is the foundation of the United States Government. It explains the system of Government and the rights of the American people. With three parts: The Preamble tells the purpose of the document and Government, the Articles set up how the Government is organized and how the Constitution can be changed, and the Amendments are changes to the Constitution. The first ten Amendments are called the Bill of Rights. The Constitution also created an executive branch and a judicial branch to set up a system of checks and balances. All three branches would have power, so no one branch could become more powerful than another. The Constitution was presented to the American public on September 17, 1787. The Constitution is known as a living document because it can be changed, or amended. Since its ratification, or formal approval, it has only been changed 27 times. Although it has been amended over the years, the Constitution's basic form still exists today.



The Bill of Rights

When the United States Constitution was approved in 1789, some people felt that it did not protect some basic rights and that the Constitution should be changed to protect those rights. On December 15, 1791, changes were made to the Constitution. These first 10 changes, or amendments, guaranteeing specific freedoms and rights; together they are called the Bill of Rights.

The Bill of Rights includes some of the most basic freedoms and rights that we think of today in the United States. These are a few of the key ideas in each amendment:

- First Amendment: freedom of religion, speech, the press, and assembly
- Second Amendment: the right of the people to keep and bear arms
- Third Amendment: restricts housing soldiers in private homes
- Fourth Amendment: protects against unreasonable search and seizure
- Fifth Amendment: protects against self-testimony, being tried twice for the same crime, and the seizure of property under eminent domain
- Sixth Amendment: the rights to a speedy trial, trial by jury, and services of a lawyer
- Seventh Amendment: guarantees trial by jury in cases involving a certain dollar
- Eighth Amendment: prohibits excessive bail or fines and cruel and unusual punishment for crimes
- Ninth Amendment: listing of rights in Bill of Rights does not mean that other rights are not in effect
- Tenth Amendment: power not granted to the Federal Government is reserved for states or individual people

These three documents have secured the rights of the American people for more than two and a quarter centuries and are considered instrumental to the founding of the United States.

Vocabulary Words: Amendment, Articles, Bill of Rights, Constitution, Federal Government, Founding, Rights

ice State, the tight or true proper to a mininged.

Abr. III No soldier shall, in time of peace, be quarter industries consent of the owner; one in time of mar, is be presented the consent of the owner; one in time of mar, is be presented by law.

Abr. IV. The right of the pusple to the secore; in their square, and efficies, against unreasonable searches and supported by other of the second of the second

READ IOWA HISTORY PRE-LESSON ACTIVITY 1 WORKSHEET

Close Reading Strategy

These example worksheets correspond with the instructions in pre-lesson activity 1 to do a close read, takes notes and write a summary. These versions of the worksheets are for you, the educator, to fill out, add notes and utilize. Versions of these worksheets are available for reproduction to students in this topic's Student Materials PDF.

Title of the text:

1. Read carefully to gain basic understanding.

What is the text mainly about? What is the **main idea?** Write the main idea in the top margin in the clouds of the paper. *Highlight evidence in green*.

2. Read again and dig deeper.

What are the **big ideas** that connect to the main idea? *Highlight evidence in yellow and write them on the note-taking sheet on the next page.*

3. Read again and dig for details.

What are the details for your big ideas? *Highlight evidence in red and write them on your note-taking sheet.*

4. Read again to summarize your thinking.

Summarize the article in five to seven sentences using your main idea, details, on your worksheet to determine key concepts and ideas. Write the summary on the back of the worksheet.

Taking Notes about Reading Passage

| The main idea is | |
|---|---------|
| Big Idea: The Declaration of Independence | Details |
| Big Idea: U.S. Constitution | Details |
| Big Idea: The Bill of Rights | Details |
| The concluding idea is | |

READ IOWA HISTORY PRE-LESSON ACTIVITY 1 WORKSHEET

Summary of Reading Passage

| _ |
|---|
| |
| |
| |
| |
| |
| |
| |
| |
| |
| |
| |
| |
| |
| |
| |
| |
| |

READ IOWA HISTORY PRE-LESSON ACTIVITY 2 INSTRUCTIONS

Think Like... Cards & Question Formulation Technique



Unit Compelling Question

Why aren't all rules good rules?



Unit Supporting Question

What key documents establish the foundation of America's participatory democracy?

Overview

This pre-lesson activity will illustrate tools students can use to help them analyze primary sources in later parts of Read Iowa History. One tool is the **Think Like... cards**, which students use to identify disciplinary literacy perspectives, key vocabulary and questions asked by a historian, geographer, economist and political scientist. To prepare students to analyze images and documents, this activity is aimed to remind them that the impact of one's experience shapes their perspective on topics.

The other tool is the **Question Formulation Technique (QFT)**, which was created by the Right Question Institute. The steps of the QFT are designed to stimulate three types of thinking: divergent thinking, convergent thinking and metacognitive thinking.

Source Background

George Mason led Virginia patriots during the American Revolution, and his concept of inalienable rights influenced Thomas Jefferson's Declaration of Independence. As a member of the Constitutional Convention, Mason advocated strong local government and a weak central government. This led to the adoption of the Bill of Rights. When the American Revolution got under way, Mason was a leader of Virginia patriots and later drafted the state's constitution. This document would hold the nuggets of later problems he had with the U.S. Constitution, in that the first rights granted in the Virginia constitution would be on behalf of the individual, which Mason would later see as lacking in the U.S. Constitution. During this time (1787), Mason was also a Virginia delegate (George Washington and James Madison were others) to the Constitutional Convention in Philadelphia, where, despite his ongoing poor health, he proved to be vastly influential in the composition of the Constitution.

Instructions

- 1 Introduce the compelling question: Why aren't all rules good rules?
- Question Formulation Technique (QFT): This pre-lesson activity is meant to encourage students to ask questions, which is an important step in them taking ownership of their learning. Prior to class, it is recommended you watch the <u>12-minute QFT instruction video</u>. In the video, a fourth-grade teacher uses QFT to learn more about what her students know or do not know about fractions.
- 3 Use the QFT for students to ask questions about the George Mason quote, "That all power is vested in, and consequently derived from, the people; that magistrates are their trustees and servants, and at all times amendable to them." Ask them to also consider the compelling question, and to use the worksheet.

Materials

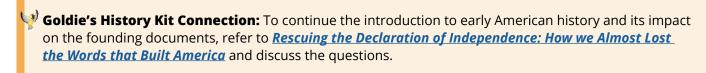
- Think Like... cards
- George Mason worksheet
- QFT instruction video

READ IOWA HISTORY PRE-LESSON ACTIVITY 2 INSTRUCTIONS

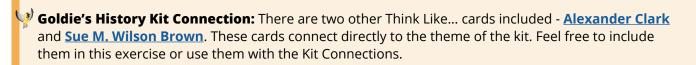
Think Like... Cards & Question Formulation Technique

Instructions continued

- 4 Follow the steps below to assist students in their analysis.
 - Write as many student questions as you can on the board or on chart paper.
 - Do not stop to discuss, judge or answer any questions.
 - Write down every question exactly as stated, change any statements to questions.
 - Sort and prioritize questions.



5 After sharing the prioritized questions, discuss with students what social studies discipline (use disciplines from the Think Like... Cards) that the question falls under. Use the Think Like... cards to assist with the inquiry. Post questions on chart paper or social studies notebook for students to answer as they learn more.



6 Discuss how this quote connects to the **Founding Documents reading passage**.

READ IOWA HISTORY PRE-LESSON ACTIVITY 2 WORKSHEET

George Mason

This is an example worksheet that corresponds with the instructions in pre-lesson activity 2. This version of the worksheet is for you, the educator, to fill out, add notes and utilize. A version of this worksheet is available for reproduction to students in this topic's Student Materials PDF.

"That all power is vested in, and consequently derived from, the people; that magistrates are their trustees and servants, and at all times amendable to them."

- George Mason, Virginia Bill of Rights, June 12, 1776

Vocabulary

- Power: ability to direct or influence the behavior of others
- Vested: to given or earned
- · Consequently: as a result of
- Derived from: to gain or get
- The people: United States citizens
- Magistrates: a civil officer or judge
- Trustees: a person, often one of a group, who controls property or money for the benefit of another person or an organization
- Servants: a person who performs duties for others
- Amendable: to modify, rephrase, or add to or subtract from

| What questions do you have about this quote? | | |
|--|--|--|
| | | |
| | | |
| | | |
| | | |
| | | |
| | | |

READ IOWA HISTORY PRE-LESSON ACTIVITY 2 ACTIVITY CARDS

Think Like...Cards

This is are the State Historical Society of Iowa's Think Like...Cards for the pre-lesson activity. The cards included focus on the perspective of a geographer, economist, political scientist and historian. A larger, printable version made for reproduction is available in the Student Materials PDF.

Think Like a Geographer

A person who studies the environment and how it impacts people.

- Describe details about this location. What do you notice that can help figure out where this place is located? What is unique?
- Why would people move to or leave this place?
- How would people travel to this location? How has traveling to this location changed over time?
- Describe details about people who live here and how they impact the location? How does the location impact the people who live there?

Think Like an Economist

A person who studies the way people make decisions about money.

- Describe the people in relation to the location. What jobs or occupations do you think people had? Why do you say that? How do you think they met their needs and wants?
- How do decisions made by individuals affect themselves and the economy?
- How do decisions made by businesses affect people?
- How do jobs impact people and the economy? Describe what happens when jobs are lost.

READ IOWA HISTORY PRE-LESSON ACTIVITY 2 ACTIVITY CARDS

Think Like...Cards

This is are the State Historical Society of Iowa's Think Like...Cards for the pre-lesson activity. The cards included focus on the perspective of a geographer, economist, political scientist and historian. A larger, printable version made for reproduction is available in the.

Think Like a Historian

A person who explains changes that happened in the past.

- What happened in the past? Why is it important to understand what has happened in the past?
- How did past decisions or actions significantly transform people's lives?
- What has changed or stayed the same over time? Who benefited from the change? Why? Who did not benefit? Why?
- Who or what made changes happen? Who supported the change? Who didn't? Why?

Think Like a Political Scientist

A person who studies governments and how they work.

- What problems might people have faced in this society?
- What rights do people have? What rights are people missing?
- What might lead to people being treated fairly? What might lead to people being treated unfairly?
- What information can be gathered about trends at this location or time period that might change or impact the future?

READ IOWA HISTORY PART 1 INSTRUCTIONS

The Great Law of Peace and the Iroquois Confederacy



Unit Compelling Question

Why aren't all rules good rules?



Unit Supporting Question

What key documents establish the foundation of America's participatory democracy?

Overview

Students will analyze a video about the Iroquois "Great League of Peace" and its impact on the formation of the United States and its representative democracy.

Source Background

Much has been said about the inspiration of the ancient Iroquois "Great League of Peace" in planting the seeds that led to the formation of the United States and its representative democracy. The Iroquois Confederacy, founded by the Great Peacemaker in 1142, is the oldest living participatory democracy on Earth. In 1988, the U.S. Senate paid tribute with a resolution that said, "The confederation of the original 13 colonies into one republic was influenced by the political system developed by the Iroquois Confederacy, as were many of the democratic principles which were incorporated into the constitution itself."

The people of the Iroquois Confederacy, also known as the Six Nations, refer to themselves as the Haudenosaunee (pronounced "hoo-dee-noh-SHAW-nee"). It means "peoples of the longhouse," and refers to their lengthy bark-covered longhouses that housed many families. Theirs was a sophisticated and thriving society of well over 5,000 people when the first European explorers encountered them in the early 17th century.

Instructions

- 1 Introduce the supporting question: What key documents establish the foundation of America's participatory democracy?
- 2 Use the <u>vocabulary list</u> to introduce the words participatory democracy and democracy.
- 3 Students will analyze "The Great Law of Peace " video. Have them record their thinking on the video analysis worksheet.
- 4 Discuss: How did the Iroquois "Great League of Peace" influence the formation of the United States and its representative democracy? Who were the people of the Iroquois Confederacy?
- 5 Students record "evidence" on the worksheet from the video source to help answer the supporting question: What key documents establish the foundation of America's participatory democracy?

Materials

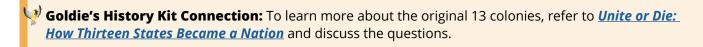
- Vocabulary list
- <u>"The Great Law of Peace"</u> <u>video about Injunuinty</u>
- Video analysis worksheet
- Check for Understanding worksheet

Instructions continued on next page

READ IOWA HISTORY PART 1 INSTRUCTIONS


The Great Law of Peace and the Iroquois Confederacy

Instructions continued



6 Formative Assessment: Students will record evidence from the video in their Check for Understanding worksheet. They will use this worksheet throughout this Read Iowa History.

"The Great Law of Peace" Video about Injunuinty, November 12, 2013



Courtesy of Vision Maker Media, "The Great Law of Peace - Injunuinty," Corporation for Public Broadcasting, 12 November 2013

READ IOWA HISTORY PART 1 WORKSHEET

Analyze a Video

This is an example worksheet that corresponds with the instructions in Part 1 to analyze a video. This version of the worksheet is for you, the educator, to fill out, add notes and utilize. A version of this worksheet is available for reproduction to students in this topic's Student Materials PDF.

| Analyze a Video | | | |
|---|--|--|--|
| Anticipate. What is the title? What do you think you will see? | | | |
| Meet the video. Type (check all that apply): O Animation O Propaganda O Promotional O Newsreel O News report O Commercial O Other O Commercial | | | |
| Elements (check all that apply): O Music O Live action O Narration O Special effects O Background noise O Color O Black and White O Animation O Dramatizations | | | |
| What is the mood or tone? | | | |
| Observe its parts. List the people, objects and activities you see. | | | |
| PEOPLE PLACES ACTIVITIES | | | |
| Write one sentence summarizing this video. | | | |
| Try to make sense of it. When is this video from? What was happening at the time in history it was created? | | | |
| Who made it? Who do you think is the intended audience? | | | |
| How do you think the creator wanted the audience to respond? List evidence from the video or your knowledge about who made it that led you to your conclusion. | | | |
| Use it as historical evidence. What did you find out from this video that you might not learn anywhere else? | | | |


What other documents or historical evidence are you going to use to help you understand this event or topic?

Check for Understanding

This is an example worksheet that corresponds with the instructions throughout this Read lowa History to take notes. This version of the worksheet is for you, the educator, to fill out, add notes and utilize. A version of this worksheet is available for reproduction to students in this topic's.

| What key documents establish the foundation of America's participatory democracy? | | |
|---|--|--|
| "The Great Law of Peace" Video about Injunuinty, November 12, 2013 | | |
| Declaration of Independence, July 4, 1776 | | |
| Preamble to the U.S. Constitution, September 1787 WE, the People of the United States, in order to form a more perfect union, establish justice, infure domestic tranquility, provide for the common defence, promote the general welfare, and fecure the blessings of liberty to ourselves and our posterity, do ordain and establish this Constitution for the United States of America. | | |
| U.S. Constitution, September 1787 | | |
| Bill of Rights in the U.S. Constitution, September 25, 1789 | | |

Check for Understanding



READ IOWA HISTORY PART 2 INSTRUCTIONS

Investigate and Research Founding Documents



Unit Compelling Question

Why aren't all rules good rules?



Unit Supporting Question

What key documents establish the foundation of America's participatory democracy?

Overview

This part allows students to view, investigate, discuss and research the founding documents.

Source Background

Independence Hall is a historic building in Philadelphia, Pennsylvania. It is called Independence Hall because the Declaration of Independence was passed there. The United States Constitution was also written there. It served as the capital of the United States several times, mostly during the Revolutionary War. It was also the meeting place of the state legislature of Pennsylvania.

Instructions

- Distribute an "Be an Image Detective" worksheet to students to complete. First, students will analyze a primary source together. Display the Independence Hall in Philadelphia, Pennsylvania image. Read the source and description.
- Discuss the information. Have students answer these source-dependent questions.
 - Look closely at the photo. What do you notice about the Independence Hall, as well as the surrounding buildings and area?
 - Independence Hall can be considered as one of the birthplaces of the United States. In this building, the Declaration of Independence and U.S. Constitution were both debated and signed. Who would be influenced by the history that took place in the building? Explain your answers.
 - What is the significance of Independence Hall? What is the legacy of the founding documents?

Goldie's History Kit Connection: To learn more about the founding documents, refer to **Rescuing the Declaration of** Independence: How we Almost Lost the Words that Built America and discuss the questions. Refer to *The Constitution Decoded*: A Guide to the Document that Shapes Our Nation or The U.S. Constitution: Why It Matters to You. Read either book and discuss.

Materials

- <u>Independence Hall</u> in Philadelphia, Pennsylvania image
- Declaration of **Independence**
- U.S. Constitution
- Preamble to the U.S. **Constitution**
- Bill of Rights in the U.S. Constitution
- Be an Image Detective worksheet

READ IOWA HISTORY PART 2 INSTRUCTIONS

Investigate and Research Founding Documents

Instructions continued

- 3 View and discuss the <u>Declaration of Independence</u> (transcription <u>available</u>), <u>U.S. Constitution</u> (transcription <u>available</u>), <u>Preamble to the U.S. Constitution</u> (transcription <u>available</u>) and <u>Bill of Rights in the U.S. Constitution</u> (transcription <u>available</u>) while re-reading the <u>Founding Documents reading passage</u>.
- Discuss as a class the importance of the documents as "founding documents" for the United States. The close reading passage has minimal information. Students will be adding details to their Check for Understanding worksheet to write an improved essay answering: What key documents establish the foundation of America's participatory democracy? Below are some possible research websites:

 Note to Educator: Make sure to circulate around your students to help clear up any misconceptions that arise.
 - Khan Academy: Democratic Ideals in the Declaration of Independence and the Constitution
 - National Constitution Center: Educational Videos
 - Britannica for Kids: Declaration of Independence
 - Duckster: American Revolution The Declaration of Independence
 - Prequel to Independence
 - The Mini Page: Bill of Rights
 - The Mini Page: Amendments 11-26
- 5 Students will share key details of their research and defend why they feel their content is the most important evidence for their final essay.
 - Goldie's History Kit Connection: To connect the founding documents to the ability for citizens to vote and the voting process, refer to the Election Returns Dance Poster, Candidate Business Card, Caucus Ballot Container and Lowa Caucus Information Folder. Discuss the object and questions.
- **Formative Assessment:** You, the educator, will observe the discussion and/or evidence being record in the **Check for Understanding worksheet**.

More Materials

• Suggested Books:
The Declaration of
Independence in
Translation: What It
Really Means by Amie
Jane Leavitt; We the
Kids: The Preamble to
the Constitution of the
United States by David
Catrow; The Bill of Rights in
Translation: What It Really
Means by Amie Jane Leavitt



Courtesy of Library of Congress, "Independence Hall, Philadelphia," Detroit Publishing Co., ca. 1900

CONGRESS, JULY 4, 1776.

ARATI

OFTHE

THIRTEEN UNITED STATES OF AMERICA.

He has refused his Assent to Laws, the most wholesome and necessary for the public

He has refused his Assent to Laws, the most wholesome and necessary for the public Goods.

He has sorbidden his Governors to pass Laws of immediate and pressing Importance, unless supported in their Operation till his Assent should be obtained; and when so fustproded, he has uterly neglected to steem the commendation of large Districts of People, which is the property of the Accommendation of large Districts of People, unless these People would retinought the Right of Feprelentation in the Legislature, a Right inestimable to them, and formidable to Tyran wally.

He has called together Legislative Bodies at Pleas unusual, uncomfortable, and distant from the Depository of their public Records, for the sole People of larguing them into Compliance with his Measures.

He has dissolved Representative Houses repeatedly, for opposing with manly Firmbels his Invasions on the Rights of the People.

He has refused or a long Time, after such Dissolutions, to case others to be elected; whereby the Legislative Powers, incapable of Annihilation, have returned to the People at large for their exercise; the State remaining, in the mean Time, exposed to all the Dangers of lavasion from without, and Convulsions within.

He has endeavoured to prevent the Population of their States; for that Purpose obstructing the Laws for Nauralization of Percipers; refuling to pas others to encourage their Missolutions within.

He has endeavoured the Administration of Justice, by refusing his Assents occourage. The has obstructed the Administration of Justice, by refusing his Assents occourage and the Amount and Payment of their States.

He has enceded a Multitude of new Offices, and fent hisher Swarms of Officers to harrasis our People, and ea our their Solitance.

He has enceded a Multitude of new Offices, and fent hisher Swarms of Officers to harrasis our People, and ea our their Solitance.

He has enceded or render the Military independent of and superior to the Civil Power.

He has combined with others to fielick us to a Juridication foreig

and unacknowledged by our Laws ; giving his Affent to their Acts of pretended Legislation :

For sufpending our own Legisteures, and declaring us out of his Protection, and waging Highlast for us in all Case whatfoever.

He has abdicated Government here, by declaring us out of his Protection, and waging War againg tus.

His has plundered our Seas, ravaged our Coafts, burnt our Towns, and deftroyed the Lives of our People.

He is, at this Time, transporting large Armies of foreign Mercenaries to complete the Works of Death, Desidation, and Tyranny, already begun with Gircumfances of Crucky and Perfidy, fearcely paralleled in the most barbarous Ages, and totally unworthy the Head of a civilized Nation.

He has confirmed our Fellow-Citizens, taken Captive on the high Seas, to hear Arms against their Coantry, to become the Executioners of their Friends and Brethren, or to fall themselves by their Hands.

He has excited domestic Inforrections amongst us, and has endeavoured to bring on the Inhabitants of our Frontiers, the merciles Indian Savages, whose known Rule of Warlare, is an undillinguished Destruction, of all Ages, Sexes, and Coaditions.

In very Stage of their Oppressions we have Petitioned for Redress in the most humble Terms: Our repeated Petitions have been answered only by repeated injury. A Prince, whose Character is thus marked by every Act which may define a Tyrant, is unfit to be the Roller of a free People.

Noa, have we been wanting in Attentions to our Britist Brechree. We have warred them, from Time to Time, of Attempts by their Legislature to excend an unwarrantable, Jurildiction over us. We have appealed to their native Justice and Maganatimity, and we have conjured them by the Ties of our common Kindred to dislayow their Usingrations, which would inevitably interrupt our Connexions and Correspondence. They too have been deat to the Voice of Justice and of Coalinguinity. We must, therefore, acquisice in the Necessary by the Ties of our common Kindred to dislayow their Usingrations, which would inevitably interrupt our Connexions and Correspondence. They too have been deat to the Voice

John Hancock.



IN CONGRESS, JANUARY 18, 1777-

ORDERED.

ORDERED,


HAT an authenticated Copy of the DECLARATION or INDEPENDENCY, wish the Names of the MEMBERS of CONGRESS, fubferibing the fame, be feat to each of the UNITED STATES, and that they be defired to have the fame put on RECORD.

By Order of CONGRESS, By Order of CONGRESS,

John Hancock, President. Must Ola Momon fuy AShan Goff Hones of Shing

BALTIMORE, IN MARYLAND: Printed by MARY KATHARINE GODDARD.

W. E. Art. F. F. O. F. E. of the UNITED How days, the off may along give the thirt is which pairs, under a down a management of the contract o



Courtesy of Library of Congress, "We, the people of the United States, in order to form a more perfect union..." Constitutional Convention, 1787

E, the People of the United States, in order to form a more perfect union, establish justice, insure domestic tranquility, provide for the common defence, promote the general welfare, and secure the blessings of liberty to ourselves and our posterity, do ordain and establish this Constitution for the United States of America.

Bill of Rights in the U.S. Constitution, September 25, 1789

AMENDMENTS TO THE CONSTITUTION.(a)

ART. I. Congress shall make no law respecting an establishment of religion, or prohibiting the free exercise thereof; or abridging the freedom of speech, or of the press; or the right of the people peaceably to assemble, and to petition the government for a redress of grievances.

ART. II. A well regulated militia being necessary to the security of a free State, the right of the people to keep and bear arms shall not be

infringed.

ART. III. No soldier shall, in time of peace, be quartered in any house without the consent of the owner; nor in time of war, but in a manner

to be prescribed by law.

ART. IV. The right of the people to be secure in their persons, houses, papers, and effects, against unreasonable searches and seizures, shall not be violated; and no warrants shall issue, but upon probable cause, supported by oath or affirmation, and particularly describing the place

to be searched, and the persons or things to be seized. (b)

ART. V. No person shall be held to answer for a capital or otherwise infamous crime, unless on a presentment or indictment of a grand jury, except in cases arising in the land or naval forces, or in the militia, when in actual service, in time of war or public danger; nor shall any person be subject for the same offence to be twice put in jeopardy of life or limb; (c) nor shall be compelled, in any criminal case, to be witness against himself; nor be deprived of life, liberty, or property, without due process of law; nor shall private property be taken for public use without just compensation.

ART. VI. In all criminal prosecutions the accused shall enjoy the right to a speedy and public trial, by an impartial jury of the State and district wherein the crime shall have been committed, which district shall have been previously ascertained by law, and to be informed of the nature and cause of the accusation; to be confronted with the witnesses against him; to have compulsory process for obtaining witnesses in his favour; and to have the assistance of counsel for his defence.

ART. VII. In suits at common law, where the value in controversy shall exceed twenty dollars, the right of trial by jury shall be preserved; and no fact tried by a jury shall be otherwise re-examined in any court of the United States than according to the rules of the common law.(d)

ART. VIII. Excessive bail shall not be required, nor excessive fines imposed, nor cruel and unusual punishments inflicted.

ART. IX. The enumeration in the Constitution of certain rights, shall not be construed to deny or disparage others retained by the people.

ART. X. The powers not delegated to the United States by the Con-

Religion.
Freedom of
Speech. Right
of petition.

Right to bear and keep arms.

Quartering of soldiers.

Unreasonable searches and seizures prohibited.

No warrant to issue but on oath or affirmation.

Trials for capital offences, or infamous crimes.

No one to be twice put in jeopardy of life or limb, for the same offence.

Private property not to be taken for public use without just compensation.

Trial by jury in criminal cases.

Trial by jury in civil cases. Excessive bail

not to be required, nor excessive punishments inflicted.

Enumeration of rights not to be construed to deny or disparage those retained by the people. Reserved powers.

(c) United States v. Haskell and Francis, 4 Wash. C. C. R. 402. United States v. Gilbert, 2 Sumner's C. C. R. 19.

⁽a) The first ten of these amendments were proposed by Congress, (with others which were not ratified by three fourths of the legislatures of the several states,) by resolution of 1789, post, pp. 97, 98, and were ratified before 1791. The eleventh amendment was proposed by Congress by resolution of the year 1794, post, p. 402, and was ratified before 1796. The twelfth article was proposed by Congress by resolution of October, 1803, vol. 2, p. 306, and was ratified before September, 1804.

(b) Ex parte Burford, 3 Cranch, 448; 1 Cond. Rep. 594.

⁽d) The amendments to the Constitution of the United States, by which the trial by jury was secured, may, in a just sense, be well construed to embrace all suits which are not of equity or admiralty jurisdiction, whatever may be the form they may assume to settle legal rights. Parsons v. Bedford et al. 3 Peters, 433.

Bill of Rights in the U.S. Constitution, September 25, 1789

22

AMENDMENTS TO THE CONSTITUTION.

stitution, nor prohibited by it to the States, are reserved to the States

respectively or to the people.

Limitation of the judicial power.

Election of President and Vice President of the U.S. ART. XI. The judicial power of the United States shall not be construed to extend to any suit in law or equity commenced or prosecuted against one of the United States by citizens of another State, or by citizens or subjects of any foreign State.(a)

ART. XII. § 1.(b) The electors shall meet in their respective States. and vote by ballot for President and Vice President, one of whom, at least, shall not be an inhabitant of the same State with themselves; they shall name in their ballots the person voted for as President, and in distinct ballots the person voted for as Vice President; and they shall make distinct lists of all persons voted for as President and of all persons voted for as Vice President, and of the number of votes for each. which list they shall sign and certify, and transmit sealed to the seat of the government of the United States, directed to the President of the Senate; the President of the Senate shall, in the presence of the Senate and House of Representatives, open all the certificates, and the votes shall then be counted; the person having the greatest number of votes for President shall be the President, if such number be a majority of the whole number of electors appointed; and if no person have such majority, then from the persons having the highest numbers, not exceeding three, on the list of those voted for as President, the House of Representatives shall choose immediately by ballot the President. But in choosing the President, the votes shall be taken by States, the representation from each State having one vote; a quorum for this purpose shall consist of a member or members from two thirds of the States, and a majority of all the States shall be necessary to a choice. And if the House of Representatives shall not choose a President whenever the right of choice shall devolve upon them, before the fourth day of March next following, then the Vice President shall act as President, as in the case of the death or other constitutional disability of the President.

§ 2. The person having the greatest number of votes as Vice President shall be the Vice President, if such number be a majority of the whole number of electors appointed; and if no person have a majority, then from the two highest numbers on the list the Senate shall choose the Vice President: a quorum for the purpose shall consist of two thirds of the whole number of Senators, and a majority of the whole number shall be necessary to a choice.

§ 3. But no person constitutionally ineligible to the office of President shall be eligible to that of Vice President of the United States.

(b) This amendment was proposed in October, 1803, and was ratified before September, 1804.

⁽a) The amendment to the Constitution by which the judicial power was declared not to extend to any suit commenced or prosecuted by a citizen or citizens of another State, or by foreign subjects against a State, prevented the exercise of jurisdiction in any case past or future. Hollingsworth v. The State of Virginia, 3 Dall. 378; 1 Cond. Rep. 169.

Be an Image Detective!

This is an example "Be an Image Detective" worksheet to help guide students in their analysis of images that are primary sources. This version of the worksheet is for you, the educator, to utilize. A printable version of this worksheet is available in this topic's Student Materials PDF.

| Title: Who made the image? What year? | | What kind of image is it? photo drawing/cartoon painting advertisement something else |
|---|---|--|
| Start with the Basics In one sentence, what is happening in this image? | Observe Look for the Details Describe what you see in the image. | Put the Pieces Together Where do you think this image takes place? What is its location? |
| Is the image black & white color What does this tell us about when the image was made? | What are the people doing in the image? | What evidence tells you that? What time period? What evidence tells you that? |
| Is there a caption?yesno If so, what does the caption tell you? | What are the objects used for in the image? | Why do you think this image was made? How does this image compare to modern times? |
| What questions does this image lead y | you to ask? | |

READ IOWA HISTORY PART 3 INSTRUCTIONS

State of Iowa's Constitution



Unit Compelling Question

Why aren't all rules good rules?



Unit Supporting Question

What key documents establish the foundation of America's participatory democracy?

Overview

Students will consider the question: Why did states create their own constitutions? They will also be using the close reading strategy.

Source Background

In the early stages of the U.S. government, each state was required to write up their own constitution and Bill of Rights so that the power was given to the states. The primary functions of local governments are to provide services, such as schools, libraries, police and fire departments, and to make and enforce laws.

Instructions

- Pose the question: Why did states create their own constitutions?
- 2 Distribute a copy of <u>"lowa's Constitution" worksheet</u> to each student.
- 3 Do a close reading of the "lowa's Constitution" essay from The Goldfinch.
 - First reading: You will read the article aloud to your class.
 - Second reading: Students will read and mark text by underlining vocabulary words, drawing a question mark next to parts that need clarification.
 - Third reading: Students will re-read a third time as needed while answering the questions from the "lowa's Constitution" worksheet. If there is time, students can use this suggested document and website to answer their own questions:
 - Full Transcript of the Iowa Constitution
 - <u>lowa Pathways: The lowa Constitution</u>
- Students will record evidence on the **Check for Understanding worksheet** to help answer the supporting question, "What key documents establish the foundation of America's participatory democracy?"

V Goldie's History Kit Connection: To make a deeper lowa connection, refer to the Think Like... Alexander Clark card. Read the biography and discuss the questions. Refer to lowa Supreme Court <u>**Judicial Robe**</u> and <u>**Jowa Legislative Gavels**</u>. Discuss the objects and questions.

Formative Assessment: As students generate questions, listen for the misconceptions that often emerge. Offer information to correct misconceptions that will not be addressed in the remainder of the lesson.

Materials

- "lowa's Constitution" essay in The Goldfinch
- "lowa's Constitution" worksheet

Iowa's Constitution

When the U.S. Constitution was ratified by the 13 original states, lowa was not a state. It became a part of the United States through the Louisiana Purchase in the early nineteenth century. The Territory of lowa was created in 1838. People who lived in the area voted down the proposition to become a state in 1840 and in 1842. They eagerly sought statehood, but opposed boundaries fixed by the U.S. Congress.

After people approved new boundaries, the first lowa Constitution (the Constitution of 1846) was written so that lowa could become a state. On December 3, 1846, in the Stone Capitol at lowa City, Ansel Briggs was inaugurated as first Governor of the State of lowa. A copy of the Constitution of lowa was sent to Washington, D.C. It was approved by Congress, and President James Polk gave his approval on December 28, 1846.

As the new state grew, the needs of its people changed. These new needs could not be met by the first constitution so a constitutional convention was called to write a new one.

No Money in Iowa

The main drawback of the first lowa constitution was that it did not allow banks that could print and issue money (these were called ''banks of issue"). Money in the 1840s was not like the money we use today. The United States government did not print paper money at all. Instead, it made gold and silver coins. Banks and businesses avoided this problem by printing notes (a kind of paper money) to use in place of gold or silver. In the 1840s and '50s, there were over 700

CONSTITUTION WE, THE PEOPLE OF THE STATE OF IOWA grateful to the Supreme Being for the blysings hitheite enieged and feeling on dependence in Wim for a continuation of the blice since, do cortain and establish a few and independent reversement, by the name of the State of Down, the boundaries whereof shall be as fellows . Degining in the middle of the main channel of the His sissippi River, at a point due Cast of the middle of the month of the main channel of the Ges Moines River, thence up the min de of the main channel of the said O ex Meines Siver, to a point on said river where the Wirthen boundary line of the State of Me from as established by the constitution of that Male_adopted June 12th. 1920_cropes the said middle of the main channel of the said Ocs Mines River ; thence History by along the Said Northern boundary line of the State of this seuri, as established at the time aforesaid, until an estimation of said line intersects the middle of the main channel of the Missouri River; thence up the middle of the main channel of the said Mipeuri Miver to a point opposite the middle of the main channel of the Big Sines thires according to olletts Map : thence up the main channel of the said the Theur Miver, according to the said map, until it is interested by the parallel of firty three degrees and thirty minutes, to lastitude, thence East alone said farallet of firty three signs and thirty minutes until Said parallel intersets the midth the main channel of the Mejorphipi River; there of dinner with the main channel of said . Hipopophis line help

banks in the U. S. Many of these printed their own notes. The value of the notes varied from bank to bank. It was impossible to know the current value of the notes of all banks. In Iowa, the Constitution of 1846 prohibited banks of issue. They had no official currency. At one time, over 300 kinds of money circulated in Iowa.

When the new Constitution of 1857 was adopted, a new bank with many branches was begun. This was called the State Bank because the state made the rules. The State Bank gave lowans money they could trust.

lowa's Constitution

This is an example worksheet that corresponds with the instructions to Part 3 to analyze lowa's Constitution. This version of the worksheet is for you, the educator, to utilize. A printable version of this worksheet is available in this topic's Student Materials PDF.

| lowa's Constitution: Why did states create their own constitutions? | | |
|---|--|--|
| When did lowa become a state? | | |
| Who approved lowa's Constitution? | | |
| Why did lowa and other states create their own constitution? | | |
| What was the problem with lowa's first constitution and how was the problem solved? | | |
| Other questions I have after reading this passage | | |

READ IOWA HISTORY PART 4 INSTRUCTIONS

Comparing Preambles of Iowa and U.S. Constitutions



Unit Compelling Question

Why aren't all rules good rules?



Unit Supporting Question

What key documents establish the foundation of America's participatory democracy?

Overview

Students will compare and contrast the Iowa and U.S. preambles to each constitution.

Source Background

The preamble to the U.S. Constitution, beginning with the words "We the People," is a brief introductory statement of the Constitution's fundamental purposes and guiding principles. Courts have referred to it as reliable evidence of the founders' intentions regarding the Constitution's meaning and what they hoped the Constitution would achieve.

Instructions

- 1 Have students read, compare and contrast the U.S. and lowa preambles. Investigate these questions:
 - What is the purpose(s) of the preamble?
 - How does the preamble to the U.S. Constitution help explain why the founders thought Americans needed one?
 - What are the key words in the preamble that embody the country's ideas and lowa's ideas?
 - Discuss how the preambles are similar or different.
- 2 Students record evidence in the <u>Check for Understanding worksheet</u> from the sources to help answer the supporting question: What key documents establish the foundation of America's participatory democracy?

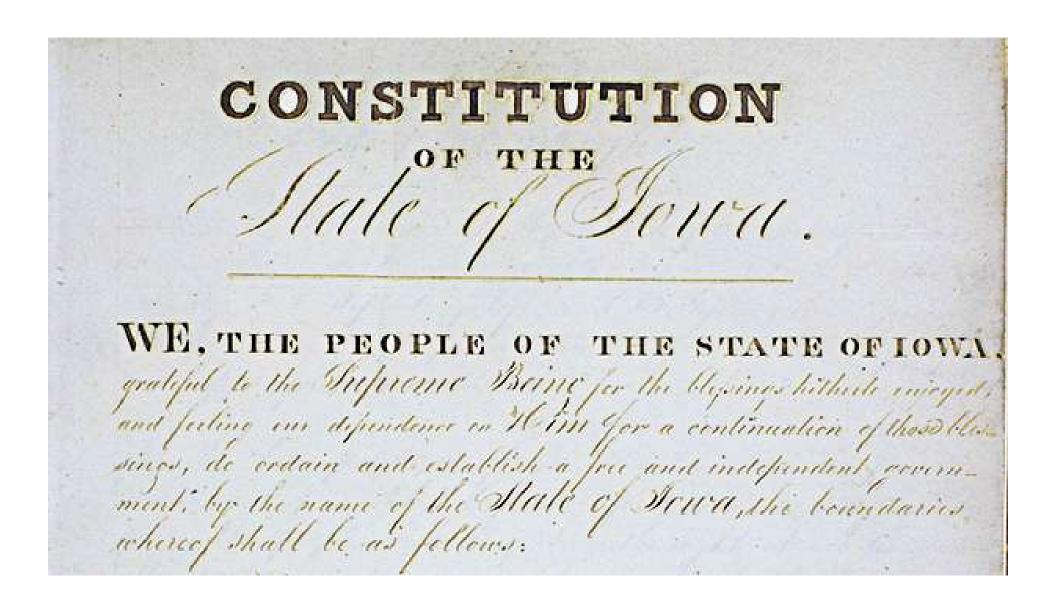
Goldie's History Kit Connection: To learn about people who had to fight for the right to vote, refer to Equality's Call: The Story of Voting Rights in America and discuss the questions. Refer to the Think Like... Sue M. Wilson Brown card; read the biography and discuss the questions. Refer to the Women's Suffrage Sash. Discuss the object and questions.

Materials

- <u>Preamble to the U.S.</u> Constitution
- <u>Preamble to the Iowa</u> Constitution
- Venn diagram
- Pencil
- Suggested Book: We the Kids: The Preamble to the Constitution of the United States by David Catrow

3 Formative Assessment: You, the educator, will observe the discussion and Venn diagram creation.

E, the People of the United States, in order to form a more perfect union, establish justice, insure domestic tranquility, provide for the common defence, promote the general welfare, and secure the blessings of liberty to ourselves and our posterity, do ordain and establish this Constitution for the United States of America.





TEACHING WITH PRIMARY SOURCES

Transcribed Excerpt from the Constitution of the State of Iowa

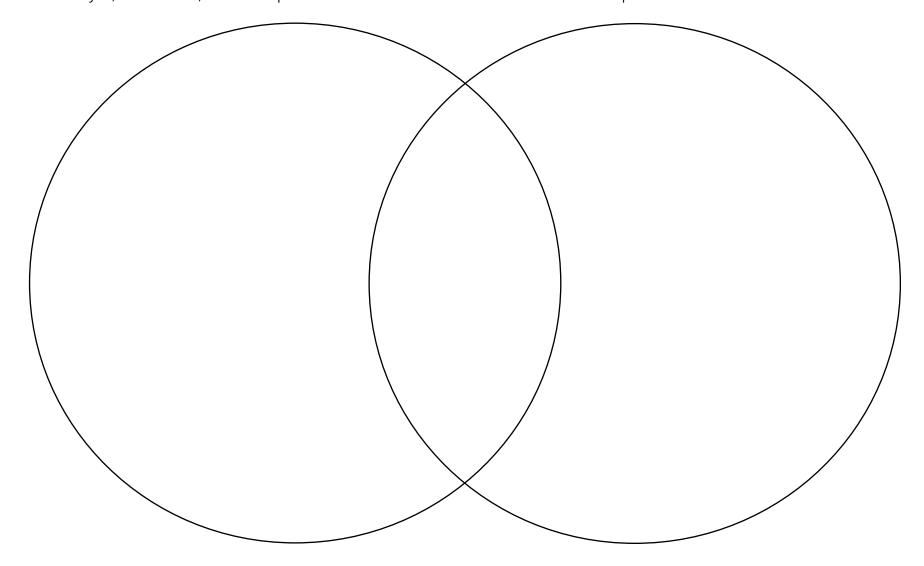
Preamble

WE THE PEOPLE OF THE STATE OF IOWA, grateful to the Supreme Being for the blessings hitherto enjoyed, and feeling our dependence on Him for a continuation of those blessings, do ordain and establish a free and independent government, by the name of the State of Iowa, the boundaries whereof shall be as follows:

READ IOWA HISTORY WORKSHEET

Venn Diagram

This is an example worksheet that corresponds with instructions from Part 4 to compare the preambles in the U.S. and Iowa constitutions. This version of the worksheet is for you, the educator, to utilize. A printable version of this worksheet is available in this topic's Student Materials PDF



Lesson Summative Assessment



Unit Compelling Question

Why aren't all rules good rules?



Unit Supporting Question

What key documents establish the foundation of America's participatory democracy?

Assessment Instructions

- 1 Instruct students to assemble the evidence they have collected on their Check for Understanding worksheet into an essay.
- 2 Distribute the <u>lesson summative assessment worksheet</u>. Allow students plenty of time to write. Students can go back to the sources, worksheet and the answers to their questions as they write.
- 3 Students can use the lesson summative assessment worksheet or regular notebook paper, and they can write on notebook paper or even type their essay. Have them keep the worksheet nearby in order to consider the prompts that are in each section.

Assessment Scoring Options

| Proficient Student shows understanding of What key documents establish the foundation America's participatory democracy with answers that are accurate. | |
|--|--|
| Developing Mixture of some accurate and some inaccurate parts. | |
| Beginning Student unable to write any ideas in the given time and/ or ideas are very inaccurate. | |

READ IOWA HISTORY ASSESSMENT WORKSHEET

Lesson Summative Assessment

This is an example gathering evidence worksheet that corresponds with the instructions for the lesson supporting question assessment. This blank version of the worksheet is for you, the educator, to fill out, add notes and utilize. A printable version of this worksheet is available for reproduction in this topic's Student Materials PDF.

Lesson Summative Assessment

Scenario: The founders of the United States are considered geniuses for the government they created, especially considering how long it has lasted. Which key documents establish the foundation of America's participatory democracy? Provide evidence and reasoning for your essay.

Introduction

- Start with a hook sentence.
- Write the context in a sentence or two. (Refer to pre-lesson activity 1)
- Write the big question in your own words in a statement.
- Write your thesis (answer) in one sentence.

Category 1

- Start with topic sentence (introduces category)
- Supporting Evidence
- Reasoning (how evidence connects to thesis)

READ IOWA HISTORY ASSESSMENT WORKSHEET

Lesson Summative Assessment

Category 2

- Start with topic sentence (introduces category)
- Supporting Evidence
- Reasoning (how evidence connects to thesis)

Category 3 (if needed)

- Start with topic sentence (introduces category)
- Supporting Evidence
- Reasoning (how evidence connects to thesis)

Conclusion

- Restate thesis in a new way
- Give a clincher a final, convincing thought to leave with the reader

Amendment

An amendment is a change or addition to a law is called an amendment. The word usually refers to a change to the constitution of a government.

Articles

Seven articles, known as the Articles of Confederation, served as the written document that established the functions of the national government of the United States after it declared independence from Great Britain.

Bills of Rights

The Bill of Rights are the first 10 amendments to the U.S. Constitution. This was ratified in 1791 and guaranteed such rights as the freedoms of speech, assembly and the press.

Constitution

A constitution is a set of rules that guide how a country, state or other political organization works. The constitution may be amended or changed. The U.S. Constitution governs the entire country.

Democracy

The word democracy itself means rule by the people. Democracy is a form of government in which the people have the authority to deliberate and decide legislation, or to choose governing officials to do so.

Federal Government

A federal government is a system of dividing up power between a central national government and local state governments that are connected to one another by the national government. In the U.S., the federal government is composed of three distinct branches: legislative, executive and judicial.

Founding

The act of founding is the establishing or originating an institution or organization.

Participatory Democracy

A participatory democracy emphasizes the broad participation of constituents in the direction and operation of political systems (people are in power and thus that all democracies are participatory).

Rights

Rights are legal, social or ethical principles of freedom or entitlement; that is, rights are the fundamental rules about what is allowed of people or owed to people according to some legal system, social convention or ethical theory.

Additional Resources for Educators

Government, Democracy and Laws Primary Source Set

This digital source set offers many suffrage primary sources, source-dependent questions and links to additional resources. This includes information about U.S. government, democracy and laws.

George Mason - Virginia Bill of Rights

This webpage has quotes from George Mason, who was an American planter, politician and delegate to the U.S. Constitutional Convention of 1787. He was one of three delegates who refused to sign the Constitution.

Khan Academy: Democratic Ideals in the Declaration of Independence and the Constitution

This webpage offers perspective about the democratic ideals that led to the development of the Declaration of Independence and U.S. Constitution.

National Constitution Center: Educational Videos

This organization offers free educational video lessons that feature the museum's education staff, distinguished scholars and even some famous faces who bring America's democracy and the stories of "We the People" to life.

Prequel to Independence

This is a National Archives digital activity to sort documents and images related to the founding of the United States.

The Iowa Constitution from Iowa PBS

This webpage from Iowa PBS and Iowa Pathways focuses on the creation and implementation of the Iowa Constitution.

The Mini Page: Amendments 11-26

This archived article from *The Mini Page* - an educational children's newspaper - focuses on the Amendments 11 through 26 of the U.S. Constitution.

The Mini Page: Bill of Rights

This archived issue of *The Mini Page* - an educational children's newspaper - focuses on the Bill of Rights.

The Mini Page: Creating a Federal Government - States and the Constitution

This reading passage explains the power of the federal government and state governments.

The Bill of Rights in Translation: What It Really Means by Amie Jane Leavitt

This book explains the meaning of the Bill of Rights for students.

The Declaration of Independence in Translation: What It Really Means by Amie Jane Leavitt

This book explains the meaning of the Declaration of Independence for students.

We the Kids: The Preamble to the Constitution of the United States by David Catrow

This book is helpful to inspire discussion in classrooms with an illustrated look at the Preamble of the U.S. Constitution and provides an accessible introduction to America's founding ideals for citizens of all ages.

READ ALOUD

EDUCATOR MATERIALS

Government, Democracy and Laws



5[™] GRADE





Introduction

A **"read aloud"** is an effective way to promote language and literacy skills and help encourage a lifelong love of reading and learning. This Goldie's History Kit provides four books related to government, democracy and laws. This read aloud activity directly combines literacy and lowa history in an easily reproduceable format.

What's Included


Each Read Aloud Activity Features


- Hard copy of the book (if available, digital recording included)
- Description of the book
- Reasoning for its inclusion in the kit and connection to lowa history
- Text-dependent questions


Books


This kit contains the four storybooks listed below. Each book has an activity instruction sheet that provides: a book description, a comprehensive explanation of how this book relates to the theme, why it was selected and how it aligns with the lowa Core Literacy and Social Studies Standards.


- The Constitution Decoded: A Guide to the Document that Shapes Our Nation by Katie Kennedy
- The U.S. Constitution: Why It Matters to You by Moira Rose Donohue
- Equality's Call: The Story of Voting Rights in America by Deborah Diesen
- Rescuing the Declaration of Independence: How we Almost Lost the Words that Built America by Anna Crowley Redding
- Unite or Die: How Thirteen States Became a Nation by Jacqueline Jules











Text-Dependent Questions

Each book activity instruction sheet also includes three to five text-dependent questions that align with the Iowa Core Literacy and Social Studies Standards. These questions can be integrated throughout the read aloud activity or after the book is completed to offer a point of reflection for students. Some of the questions are more oriented to facilitate a connection between the Goldie's History Kit theme, Iowa history and/or U.S. history.

5th Grade

Read Aloud Table of Contents

| Book: The Constitution Decoded: A Guide to the Document that Shapes Our Nation | .56 |
|--|-----|
| Book: The U.S. Constitution: Why It Matters to You | .57 |
| Book: Equality's Call: The Story of Voting Rights in America | .58 |
| Book: Rescuing the Declaration of Independence: How We Almost Lost the Words that Built America | .59 |
| Rook: Unite or Die: How Thirteen States Recame a Nation | 60 |

Suggested Read Aloud Tips

Below are listed suggestions of how to prepare for a read aloud activity with the additional historical resources available in this Goldie's History Kit. Educators are welcome to adjust the format to best fit their classroom needs.

Before Read Aloud

- Start by choosing one of the suggested storybooks to read aloud. To assist in your selection, each book is accompanied with a description, reasons for its selection with historical context and relationship to the topic and selected state standards.
- It is recommended that you read the books ahead of time. This allows you to get familiar with the book's content and difficult pronunciations and helps provide context for possible background information to prep students before you begin.
- Read and/or print off text-dependent questions prior to beginning the read aloud. It is up to the educator on whether to use the questions during read aloud or after, but this step allows you to become familiar with the questions and to denote pages within the storybook to use for a particular text-dependent question.
- It is encouraged to introduce the overall topic with a brief explanation. You can use the **background essay** and the individual book description to assist in prefacing the book.
- Expressive reading can be effective in keeping students' attention and emphasizing points of the book for retention. Consider using an expressive voice by changing the volume and tone of your reading to reflect different characters or significant events.

During Read Aloud

- Draw attention by pointing to characters or objects in the pictures as you read. It is important to bring attention to topics, events and specific characters you want to connect to the **Read Iowa History lesson plan** and the topic.
- Creating a dialogue with students during read aloud enhances engagement. Text-dependent questions are provided for each book, but educators are encouraged to include their own. Common questions asked to facilitate engagement during read aloud are: "What do you think will happen next?" or "Why would (X) do this? What would you have done if you were (X)?"
- Don't be afraid to follow participants' lead. If students have questions or want to go back, if time allows, try to be receptive to their observations. It may lead to important exchanges about the story that may not be discussed in follow-up questions.

5th Grade

After Read Aloud

- After you have finished reading the book aloud to the class, additional text-dependent questions are an effective
 way to gauge how much students remember from the book and if they can demonstrate an understanding
 of the text. Text-dependent questions were designed to reflect the lowa Core Literacy and Social Studies
 Standards.
- If students are struggling to answer the text-dependent questions, feel free to go back to the book and re-read passages that could assist in their recollection and application.
- It is critically important that students are able to make connections between the story they heard and how it relates to history in Iowa and around the country.
 - Example: As students explore documents such as the Declaration of Independence and the U.S. Constitution in part 2 of the Read Iowa History, connect a book from the read aloud, such as *The Constitution Decoded: A Guide to the Document that Shapes Our Nation*. This book is a great resource for exploring the Constitution in greater detail. It contains individual chapters covering each of the seven articles, a section on the amendments, the Declaration of Independence and the Articles of Confederation. The text contains footnotes that explain what the documents mean.
- Educators are welcome and encouraged to use the primary sources (such as the ones found in the Read Iowa History section or online within the Primary Source Sets) or find their own to present to the class. Pass around, hold up or project the images for students to view.
- Ultimately, the purpose of the read aloud wrap-up is to facilitate and evaluate students' comprehension of the subject matter and provide a direct link to history and literacy.

Read Aloud Standards

Below are the Iowa Core Literacy and Social Studies Standards that specifically align with the read-aloud activities in the Goldie's History Kit about government, democracy and laws. If a book title is listed after the description, this signifies that this standard only applies to this book.

| Iowa Core Literacy Standards | | |
|------------------------------|---|--|
| No. | Description | |
| RL.5.2 | Determine a theme of a story, drama, or poem from details in the text, including how characters in a story or drama respond to challenges or how the speaker in a poem reflects upon a topic; summarize the text. | |
| RL.5.3 | Compare and contrast two or more characters, settings, or events in a story or drama, drawing on specific details in the text (e.g., how characters interact). | |
| RI.5.2 | Determine two or more main ideas of a text and explain how they are supported by key details; summarize the text. | |
| RI.5.3 | Explain the relationships or interactions between two or more individuals, events, ideas, or concepts in a historical, scientific, or technical text based on specific information in the text. | |
| RI.5.5 | Compare and contrast the overall structure (e.g., chronology, comparison, cause/effect, problem/solution) of events, ideas, concepts, or information in two or more texts. | |

| Iowa Core Social Studies Standards | | |
|------------------------------------|--|--|
| No. | Description | |
| SS.5.8. | Analyze how rights and laws influence interactions between groups in society. | |
| SS.5.9. | Analyze the strategies that a variety of demographic groups have used to ensure their rights. | |
| SS.5.10. | Describe how the Declaration of Independence and the Constitution impact the decisions of government, society, and/or communities. (21st century skills) | |
| SS.5.11. | Explain the processes people use to change rules and laws in the classroom, school, government, and/or society. (21st century skills | |
| SS.5.12 | Describe how laws, rules and processes have changed over time in order to restrict, protect, or extend rights. (21st century skills) | |
| SS.5.20. | Describe the connections between historical developments that occurred within the same time period. | |

The Constitution Decoded: A Guide to the Document that Shapes Our Nation

Katie Kennedy
Author

2020 Year of Publication

Informational Book Genre/Type

Book Description

This lively illustrated text guides readers through the U.S. Constitution, word for word. Readers will walk away not only knowing the words that are included in this founding document, but the ideas and implications behind them. Although the Constitution is a dense document, the authors of this guide have broken the text down into manageable sections. Each page contains vocabulary, illustrations, graphs and charts that make the information more approachable for younger readers. (208 pages)

Why This Book

This book is a great resource for exploring the Constitution in greater detail. It contains individual chapters covering each of the seven articles, a section on the amendments, the Declaration of Independence and the Articles of Confederation. The text contains footnotes that explain what the documents mean. There are also sections called "the constitution in action" that give historical context to the application of the Constitution.

- 1) What is the title given to the delegates that helped found the United States and establish the Constitution? (pg. 1)
- 2 What power was given to the Congress according to the Constitution? (pg. 11)
- 3 How is a bill signed into law? (pg. 32)
- 4) As commander-in-chief, what is the U.S. president in charge of within the federal government? (pg. 58)
- 15 How does judicial review allow the U.S. Supreme Court to check on another branch of government? (pg. 74)
- 6 Why did amendments need to be made to the Constitution? (pg. 93)

The U.S. Constitution: Why It Matters to You

Moira Rose Donohue

2019

Informational

Author

Year of Publication

Book Genre/Type

Book Description

This book provides a simple overview of the U.S. Constitution and its impact upon the government of the United States. Key topics include the formation and significance of the U.S. Constitution, the responsibilities of Congress, and current issues facing the government. In addition to the main text, each page contains images and additional facts that correspond to the topic at hand. (48 pages)

Why This Book

The book is divided into five sections. First, readers are introduced to the key events leading up to and following the penning of the U.S. Constitution. The next three sections describe the roles of the three branches of government. Various topics covered include the formation of laws, the election of a president, and the purpose of the U.S. Supreme Court. The final section describes other articles and amendments.

- 1 What was the responsibility of the delegates at the Constitutional Convention?
- 2 How does the establishment of three branches of government result in the "separation of powers?"
- 3 The United States Congress consists of two houses: the House of Representatives and the Senate. Why is the number of representatives determined by a state's population but the number of senators is the same for every state?
- 4 What are the requirements to become president of the United States?
- 5 There are nine U.S. Supreme Court justices. Why did the framers decide on an odd number?
- 6 Name one constitutional amendment that expanded voting rights.

Equality's Call: The Story of Voting Rights in America

Deborah Diesen

2020

Nonfiction (Storybook)

Author

Year of Publication

Book Genre/Type

Book Description

This lyrical story begins in a classroom with a teacher introducing her students to the subject of voting rights. Throughout the lesson, the children explore the drafting of the Constitution, the abolition of slavery, women's suffrage and the Voting Rights Act. The book is written as a poem and the refrain "a right isn't right till it's granted to all" reverberates throughout the narrative. The book moves beyond the history of voting in America and concludes with a call to continue to promote the dream of democracy. The end of the book contains a section that provides an overview of voting-related amendments and legislation, as well as, a list of voting rights activists depicted in the book. (48 pages)

Listen to the digital recording of the book (read by author)

Why This Book

The book begins by addressing the role of the founders in establishing the Constitution. The text moves on to address the role of voting, elections and representation; however, many people groups were excluded from this right. The various amendments and laws that have influenced voting in America are discussed. Finally, the value of learning from the past in order to improve the present is stressed.

- oxdots When establishing the United States, what did the founders mean by "consent of the governed?"
- Originally, what people groups were not allowed to vote?
- If the purpose of voting is to make the peoples' voices heard and elect people to office who represent the people, what happens when only a specific group of the population is allowed to vote?
- 4 How did amendments to the Constitution alter voting rights?

Rescuing the Declaration of Independence: How We Almost Lost the Words that Built America

Anna Crowley Redding Author **2021** Year of Publication

Nonfiction (Storybook)

Book Genre/Type

Book Description

In 1814, the British invaded Washington, D.C., the young capital of the United States. Then Secretary of State James Monroe discovered the invasion and gave direct orders to his office clerk, Stephen Pleasonton, to move the documents. Within hours, the founding documents of the nation were whisked away by faithful citizens to a safe location. Due to this quick response, the Charters of Freedom were preserved while the rest of Washington burned to the ground. The book concludes with an author's note that expands upon the history and significance of the Declaration of Independence, the U.S. Constitution and the Articles of Confederation. (40 pages)

<u>Listen to the digital recording of the book</u>

Why This Book

This little known story of how Stephen Pleasonton and a number of faithful citizens preserved the founding documents of the United States presents readers with a new perspective on the significance of such documents. This book demonstrates that without such documents the language used to establish the independence and freedoms of the United States government would be lost. These documents are not merely words on a page, but symbols of unity and shared principles.

- 1 As the office clerk, how did Stephen Pleasonton play a role in preserving the founding documents of the United States?
- 2 Today, paper is a common object. Why was it so important for Pleasonton to preserve the Declaration of Independence?
- 3 How did other concerned citizens help Pleasonton protect the documents?
- 4 Where is the original Declaration of Independence today?

Unite or Die: How Thirteen States Became a Nation

Jacqueline Jules
Author

2009 Year of Publication

Historical Fiction (Storybook)
Book Genre/Type

Book Description

Forest Lake Elementary student's put on a play in which they re-enact the events leading up to the establishment of the United States and the formation of the Constitution. Throughout the play, Student's depict the various issues the 13 colonies faced, such as trade and border disputes. The students' dialogue captures the chaos and emotion of the debates during the Constitutional Convention. The play concludes with the signing of the Constitution. Additional resources include an afterword and notes explaining key questions. (48 pages)

Listen to the digital recording of the book

Why This Book

Readers are introduced to the key documents and important figures that played a role in shaping the United States through this playful take on the events leading up to the signing of the Constitution. The topic of the Constitution is more approachable for children in the context of a school play. The script of the play helps readers identify the various issues and conflicting positions delegates encountered during their negotiations. The additional resources provide instructors with greater context to help address events described in the play.

- 1 When the United States first gained independence from England, what issue did the 13 colonies face?
- 2 How did the 13 colonies fix their trade and border problems?
- 3 Why did the delegates at the Constitutional Convention go to such extreme measures to keep the contents of their meeting a secret?
- 4 Why did some states like the idea of a two house Legislature in which the number of delegates was determined by the states population size while others disliked this idea?
- What solution did the Connecticut delegation propose?

HISTORY MYSTERY

EDUCATOR MATERIALS

Government, Democracy and Laws



5[™] GRADE





Introduction

The **History Mystery** activity utilizes historic objects from the State Historical Museum of Iowa's collection to provide students with a unique opportunity to investigate photos of museum artifacts in their own classrooms. Students will work as "history detectives" to figure out the nature of the object, its use and its relationship to the kit theme. This activity is designed to challenge students to use their skills of deduction, critical thinking and visual literacy to identify the multiple artifacts and understand their connections to Iowa History and the theme of the kit. History Mystery can be used as an independent student activity or in conjunction with the **Read Iowa History lesson plan**. Educators should explain to students that the goal of the activity is to solve the mystery by searching photos (and possibly videos) for visual clues.

By participating in History Mystery, students will:

- Use problem-solving and critical thinking skills
- Analyze clues to deduce the name and use of objects
- Explore and use background information provided for each object to determine historical significance
- Make real-world connections between the use of the objects and the kit theme

What's Included

This History Mystery Activity Features

- Photographs of objects
- Background information for each object
- Suggested questions to facilitate students for each object
- History Mystery worksheet

Objects

Each object has photos specifically taken for students to analyze. The photos are printed, laminated and included in the kit. Most objects include multiple photos at different angles, close-ups, etc. to provide different perspectives to help in their detective work. All images for this History Mystery are available on the USB flash drive included in this kit and also in the **Google Drive folder**.

Questions

Each individual object page in the educator materials packet includes questions to help educators encourage, assist and further engage students as they attempt this activity. Questions are meant to provoke conversation about the object, its relation to the theme of the kit and its connection to lowa history.

History Mystery Worksheet with Artifact Interpretation Instructions

The History Mystery worksheet includes artifact interpretation questions to assist students in analyzing the objects. The worksheet is easily reproduceable and meant to be distributed to students. It can also be applied to any activity similar to History Mystery, such as having students bring in their own family artifacts.

5th Grade

History Mystery Table of Contents

| Object: Caucus Ballot Container | 65 |
|--|----|
| Object: Iowa Caucus Information Folder | 66 |
| Object: Iowa Supreme Court Judicial Robe | 67 |
| Object: Iowa State Senate and House of Representatives Gavels | 68 |
| Object: Women's Suffrage Sash | 69 |
| Object: Candidate Business Card | 70 |
| Object: Election Returns Dance Poster | |
| Worksheet | |

Suggested History Mystery Set Up and Implementation

Below are suggestions of how to prepare for and run a History Mystery activity. The first format shows how to integrate the activity with the **Read Iowa History lesson plan** (refer to Kit Connections). The second suggested format is using History Mystery as a standalone, group activity. Educators are welcome to adjust the format to best fit their classroom needs.

| Type of Activity | Before Activity | During Activity |
|------------------------------------|---|--|
| Kit | Choose which Kit Connection with a History Mystery object you would like to use. Kit Connections are identifiable by the yellow box and Goldie's icon within the <u>Read Iowa</u> <u>History lesson plan</u>. | After displaying the photos or video of the object, it is recommended that students receive one to two minutes to silently analyze the object. |
| Connections Using the objects | Have the object pages from this manual available to you with the object descriptions, historical significance and additional questions. | After the initial analysis, start a discussion with the students (one to three minutes) to reveal their initial thoughts and analysis of the object. |
| identified with Kit Connections | Choose the most effective, convenient way to display the object photos (and possibly videos) to the class. | Following this time, pose the questions connected to the object to your students. |
| | If they have not already read it or had it read to them, please read aloud the background essay. | Remember to connect the objects to the kit topic and the lesson currently in progress. |

5th Grade

| Type of Activity | Before Activity | During Activity |
|---|---|---|
| Group Work Standalone activity with students working together in small groups to investigate objects | Have the object pages from this manual available to you with the object descriptions, historical significance and additional questions. Separate your students into groups and assign each group a photo of an object from the kit. Choose the most effective, convenient way to display the object photos (and possibly videos). Instruct students to use the artifact interpretation worksheet to assist them as they attempt to determine the History Mystery object. Worksheet Options: Either have the students work together with one worksheet or have each student independently fill in the worksheet and report out from the group. If they have not already read it or had it read to them, please read aloud the background essay. | It is recommended that students receive four to five minutes to analyze the object and fill in the artifact interpretation worksheet. Ask student groups to present on their objects. As they speak, project the object on the classroom screen. To encourage classroom discussion and to make connections to the topic, ask all or some of the questions that are associated with each object. |

Caucus Ballot Container



Description

This object is a coffee can that was used as a ballot container for the 2012 caucus for Allen I Township in Warren County, Iowa. The 34.5 ounce container is Hy-Vee brand with brown labeling over the container's metal. The container is sitting on its plastic lid. Stuck onto the label is a nametag with "Allen I" written on it. Local residents used this container at the Central High School auditorium to cast ballots for a candidate running for president.

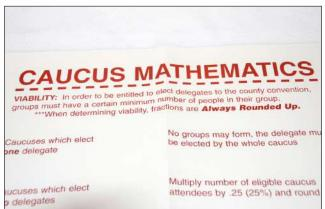
Object Significance

This container helps Americans participate in a presidential caucus. Unlike a primary (or general election), a caucus is an informal, public event that is privately run. While sometimes done by people just gathering in different groups and doing a head count on who they're voting for, a container such as this can just as easily be used to hold ballots, such as pieces of paper. Although not its intended use, this coffee container shows how an object can be transformed into an important object to ensure local lowans' participation was counted in the lowa caucuses.

- 1 What do you see when you look at this object? What else do you notice?
- 2 The coffee container was used to count votes back in 2012. How might votes possibly have been counted in the country's earlier years? Do you think much has changed in counting votes between those early years and today?
- 3 Township is a level of government between county and town/city levels. Why might the Allen I Township choose to caucus with their smaller community rather than join a larger group?

lowa Caucus Information Folder





Description (Object Transcript Here)

This object is a folder and its content was used in lowa's 2012 caucus for presidential candidates. The lowa Democratic Party prepared this folder for those working that year's election event. On the front of the folder is a sticker detailing voting precinct information. The sticker states that this folder is for a worker at the 64th precinct for Des Moines, lowa, and includes the election's address site and name and phone number for the site leader. Another sticker is placed at the top of the folder's front as well with information of the county name, precinct, number of delegates and precinct code.

Object Significance

This folder is essential in working to ensure American democratic elections take place. The folder contains 23 items including guides and tools for conducting the caucus process, a letter from then-Senator Tom Harkin and information regarding future political activities. With all of the folder's items, one can see a glimpse of the work that goes into running a caucus site.

- 1 What do you see when you look at this object? What else do you notice?
- 2 Why do you think the folder contains so many items? How do you think the caucus would have gone without many of its items?
- 3 Looking at the precinct address one can see the vote is happening at a school. Why do you think a school was chosen as the site to hold a caucus? Do you think the location can affect how people participate in caucuses? If so, how?
- 4 After looking at this object, refer back to the <u>caucus ballot container</u>. How might both of these objects be used in a caucus?

Iowa Supreme Court Judicial Robe





Description

This object is a black robe with bell sleeves, a zipper closure on the front and a name label on the interior. Linda K. Neuman wore this robe while serving as a judge on the Iowa Supreme Court from August 4, 1986, to July 11, 2003. The robe is 44.25 inches by 27.5 inches.

Object Significance

Neuman served in Iowa's judicial system on both sides of cases from 1973 to 2003. At first, Neuman worked for a private law firm. In 1977, she became the first woman accepted as a partner at the law firm, a firm open since 1906. Three years later, she left her position and became the first woman appointed as a circuit judge to serve the public in Scott County, Iowa. By 1982, she became the second woman ever appointed to district judge in Iowa. Neuman's journey didn't stop there, though, as she went on to become the first woman to serve on the Iowa Supreme Court in 1986. Wearing this robe, Neuman served the people of Iowa in interpreting legal conflicts as they arose until her retirement in 2003.

- 1) What do you see when you look at this object?
- 2 Since Iowa's statehood in 1846, why do you think it took 140 years before a woman was appointed as a judge on the Iowa Supreme Court?
- 3 Why is the Supreme Court (state or federal) important in American democracy? Discuss how lowa's, and at large America's, democracy might have been affected from not having a woman on the court?

Iowa State Senate and House of Representatives Gavels





Description

These objects are two gavels, each used by a leader of one of Iowa's legislative bodies. The first gavel is made from wood with five pieces of laminated together for its cylindrical head and then more for its handle. The gavel is 15 inches by 15 inches by 2.875 inches. Iowa Prison Industries created the gavel for use by Democrat Jo Ann Zimmerman in the Iowa House of Representatives.

The second gavel is also made from walnut wood, and consists of a cylindrical head and handle. The gavel is 9 inches by 2.5 inches and was created in 1888 for use by Republican William Redman in the lowa Senate.

Object Significance

These gavels were used in the proceedings of both the lowa House of Representatives and Senate to enact what became law in lowa during their use. Zimmerman was elected as leader of the Senate and served as such from 1987 until 1991. During her time, Zimmerman advocated for the passing of laws aimed at assisting the elderly, healthcare reform and advocating for women's rights. Around 100 years prior, Redman led the lowa House of Representatives from 1888 until 1890. No matter the time, gavels such as these are symbols of authority given to officials people have chosen to elect and work toward passing laws.

- 1 What do you see when you look at this object? What else do you notice?
- 2 A gavel is used to call a session of legislation into order or close it as well as reprimand members who are out of line. Why do you think this small, wooden hammer is important in ensuring America's participatory democracy functions?
- 3 A convicted prisoner made Zimmerman's gavel while employed at Iowa Prison Industries. Sometimes inmates cannot vote in elections once they complete their sentences. Discuss the implications of prisoners making gavels that will be used by elected officials that they may or may not be able to vote for.

Women's Suffrage Sash





Description

This object is a sash that would have been worn during the American women's suffrage movement. The sash is yellow with "Votes for Women" printed in black letters across it. It is 69.25 inches by 3.5 inches.

Object Significance

This sash is important in the ongoing story of working to allow as many Americans as possible to participate in democracy. Prior to the 19th Amendment, which was ratified in 1920, women (primarily white women) only had the right to vote in a select number of states. That meant that most states did not allow roughly half of their population to participate in democracy. Women from across the United States started to rise up and work together to change the laws at the state and federal level. To show their support, women wore sashes like this.

- 1 What do you see when you look at this object? What else do you notice?
- 2 With the exception of New Jersey, where women had the right to vote between 1797 and 1807, many of the first states to adopt women's suffrage were western states. Discuss why this might have been.
- 3 Some women's suffrage groups worked with and supported voting equality for African Americans. Discuss why this might have been. What are the benefits or drawbacks for doing this?

Candidate Business Card



Description

Robert E. Patten of Des Moines, Iowa, printed this card for Republican candidate Corrie Holland for the position of "Precinct Committewoman of Precinct 52." The text below that of the position states "Will Appreciate Your Vote, Primary Election June 1, 1942." The card is 2 by 3.5 inches.

Object Significance

This card demonstrates how candidates have promoted themselves in the past. Holland is running to become the leader of Precinct 52 of Des Moines, Iowa. As committeewoman for Republicans in the small area, Holland would have been a direct link between local voters and the political party at large. The card highlights how important it is for Americans to participate in democracy, like voting, even their local elections.

Robert E. Patten (1883-1968), the man who printed this card, must be mentioned as he was a key African-American figure for decades in Des Moines, Iowa. Clark was part of three generations of an African-American family in Des Moines. Patten opened a print shop in Des Moines' Center Street neighborhood, where he produced or sold printed orders, such as this card, between 1910 and 1960. Patten was involved in many community organizations, holding multiple roles within the local and statewide African-American community. This card demonstrates how Patten helped to keep voters informed of information regarding elections so as they can know when and where to make their voices heard.

- 1 What do you see when you look at this object? What else do you notice?
- 2 In 1942, women in the United States, and Iowa, would have only had the full right to vote for 22 years, let alone hold political positions. Why might candidates like Holland use Patten to print this card?
- Those running for local elections don't spend as much money on proportions as those running for state and national elections, typically. Discuss the benefits of Holland using cards to promote her candidacy. What are the drawbacks?

Election Returns Dance Poster





Description (Object Transcript Here)

A poster advertising an event celebrating election results taking place at Blue Circle Hall. The hall can be found at the city's intersection of 4th and Grand with Ray Dysart's Xylo Sax Harmony Band providing music. The poster reads of the event taking place on November 7, 1922, with admission only costing 50 cents for the public. The poster is a 15 inch by 10.875 inch piece of paper with black text.

Object Significance

This poster is seen as a public celebration of American democracy. It advertises a dance that was held on the night of an election. At the dance, people gathered together at a time when the results would be announced.

This was produced by Robert Patten of Des Moines, who was a prolific job printer and preserver of African-American history in Iowa, predominantly Polk County. Patten's home and print shop were located in the Center Street neighborhood at 821 and 823 14th Street. Both were destroyed as part of urban renewal in the 1960s, but his son-in-law, W. Lawrence Oliver, and granddaughter, Barbara Oliver-Hall, arranged for the items in the print shop to be removed and stored. Patten's son, E. Hobart De Patten, donated the collection in 1995.

- 1 What do you see when you look at this object? What else do you notice?
- 2 Although we do not know the sponsor, do you think organizers themselves know the election results? Discuss why or why not.
- How does this event compare to election celebrations today? What is the same? What is different?

Analyze History Mystery Objects

This is an example worksheet that corresponds with the instructions to analyze the objects from History Mystery. This version of the worksheet is for you, the educator, to utilize. A printable version of this worksheet is available in this kit's Student Materials packet on the USB flash drive and **Google Drive folder**.

Analyze an Object

| | 1. What does it look like? Think about size, shape and color. | 4. Do you see any signs of wear? Does it mean anything about how the object was used? |
|---|--|--|
| 1 | 2. What is the object made from? Is it one or more materials combined? | 5. What year or time period do you think it is from? Why do you think it was from that year? |
| | 3. Is there any writing or details? If yes, what does it tell you about the object? | 6. Who is the owner? Write a brief description of the owner. |
| | 1. What does it look like? Think about size, shape and color. | 4. Do you see any signs of wear? Does it mean anything about how the object was used? |
| 2 | 2. What is the object made from? Is it one or more materials combined? | 5. What year or time period do you think it is from? Why do you think it was from that year? |
| | 3. Is there any writing or details? If yes, what does it tell you about the object? | 6. Who is the owner? Write a brief description of the owner. |

Analyze History Mystery Objects

| | 1. What does it look like? Think about size, shape and color. | 4. Do you see any signs of wear? Does it mean anything about how the object was used? | | | | |
|---|--|--|--|--|--|--|
| 3 | 2. What is the object made from? Is it one or more materials combined? | 5. What year or time period do you think it is from? Why do you think it was from that year? | | | | |
| | 3. Is there any writing or details? If yes, what does it tell you about the object? | 6. Who is the owner? Write a brief description of the owner. | | | | |
| | 1. What does it look like? Think about size, shape and color. | 4. Do you see any signs of wear? Does it mean anything about how the object was used? | | | | |
| 4 | 2. What is the object made from? Is it one or more materials combined? | 5. What year or time period do you think it is from? Why do you think it was from that year? | | | | |
| | 3. Is there any writing or details? If yes, what does it tell you about the object? | 6. Who is the owner? Write a brief description of the owner. | | | | |
| | 1. What does it look like? Think about size, shape and color. | 4. Do you see any signs of wear? Does it mean anything about how the object was used? | | | | |
| 5 | 2. What is the object made from? Is it one or more materials combined? | 5. What year or time period do you think it is from? Why do you think it was from that year? | | | | |
| | 3. Is there any writing or details? If yes, what does it tell you about the object? | 6. Who is the owner? Write a brief description of the owner. | | | | |

THINK LIKE ...

EDUCATOR MATERIALS

Government, Democracy and Laws



5TH GRADE





Government, Democracy and Laws

Introduction

The "Think Like..." activity includes a set of cards to encourage students to think about history through multiple perspectives. The cards feature questions students can use to guide their process of understanding about government, democracy and laws from individuals with varying interests and priorities. Every kit includes five universal cards (geographer, economist, journalist, economist and political scientist) and two additional cards that specifically highlight individuals connected to the topic (Alexander Clark, Sue M. Wilson Brown). Each card provides background information about a notable lowan to provide an lowa history connection to reference as they work on the questions.

Think Like... Activity Table of Contents

| Card: Think Like Alexander Clark | |
|--|----|
| Card: Think Like Sue M. Wilson Brown | |
| Card: Think Like a Geographer | 79 |
| Card: Think Like an Economist | |
| Card: Think Like a Historian | |
| Card: Think Like a Political Scientist | 82 |
| Card: Think Like a Journalist | |

What's Included

Think Like... Cards Feature

- Pack of seven cards
- Each card Includes
 - Definition of card description (ex: the job of a geographer)
 - Questions to guide the connection between the card and the topic
 - Brief biography of a notable lowan in that profession

Questions

The questions with the five universal cards (in every kit) are broad enough that they can relate to any topic. Some cards are more applicable than others to this topic, but each question is open-ended and can push students to think about a topic from multiple perspectives. For instance, thinking about what key documents establish the foundation of America's participatory democracy may be an easier application than thinking about it from the perspective of a geographer. The lowan featured on the back of the card is a unique element of these cards that allows students to make local, real-life connections between lowa history and the kit topic.

Government, Democracy and Laws

5th Grade

Suggested Think Like... Activity Set Up and Implementation

Below are suggestions of how to prepare for and run a Think Like... card activity. The first format shows how to integrate the activity with the **Read Iowa History lesson plan** (refer to Kit Connections). The second suggested format is using Think Like... cards as a standalone, group activity. Educators are welcome to adjust the format to best fit their classroom needs.

| Type of Activity | Before Activity | During Activity |
|---|--|---|
| Kit Connections | Choose which Kit Connection with a Think Like card you would like to use. If connected to an object or primary source from the kit, have the source images available to you with the source descriptions, historical significance and additional questions (if applicable). | Provide students with a description of the profession they will think like, as well as the biography of the lowan who had the same career, if appropriate. Provide students with the Think Like questions and display connected primary source image (if applicable). |
| Using the Think Like cards with Kit Connections | Choose the most effective, convenient way to display the Think Like card questions and the primary source images (if applicable) to the class. If they have not already read it or had it read to them, please read aloud the background essay. | Pose the Think Like questions to your students to connect with the source, lesson or topic of the kit. To encourage classroom discussion and to make connections to the topic, ask all or some of the questions, if provided, that are associated with each card or source to the entire class |

| Type of Activity | Before Activity | During Activity | | |
|--|--|---|--|--|
| Group Work | Separate your students into groups. Assign each group a different Think Like card from the kit. | It is recommended that students receive four to five minutes to read and answer the questions on the Think Like card. | | |
| Standalone activity with students | Choose the most effective, convenient way to display the card's questions for the groups. The questions on the cards work best when paired with a museum object, a primary source from the kit or directly linked to the topic of the kit. | Ask groups to present their answers to the questions. As they speak, project the Think Like card on the screen. | | |
| working together in small groups to use Think Like Cards | | Following their answers, open the discussion to the class for other ideas or answers regarding the questions. | | |
| | If they have not already read it or had it read to them, please read aloud the background essay. | Remember to connect the Think Like questions to the kit topic and the lesson currently in progress. | | |

Think Like... Alexander Clark Card

Think Like Alexander Clark

- Do you think Alexander Clark's involvement in the Civil War encouraged him to become a suffrage advocate for African-American men? How?
- Following the Civil War, African-American men were given the right to vote in Iowa. Why do you think women were not allowed the right to vote at this time?
- Clark is known for his civil rights advocacy in Iowa history. What do you think is his greatest accomplishment? Why?



Alexander Clark (1826-1891)

Born in Pennsylvania in 1826 as the son of a formerly-enslaved person, Clark was encouraged to pursue an education. When he was 16, he moved to Bloomington (now Muscatine) and opened a barber shop. He petitioned to repeal discriminatory laws and organized the first unit of African-American soldiers to fight in the Civil War. In 1867, the Muscatine school board said Clark's daughter, Susan, could not attend the same public school as white children. Clark sued and in 1868, the Iowa Supreme Court ruled in his favor, stating all children could attend a common school. Clark also was instrumental in having the word "white" struck from the Iowa Constitution so all men could vote. His son became the first African American to graduate from the University of Iowa's law school, and Clark himself graduated five years later. Clark was appointed U.S. minister to Liberia.

Think Like... Sue M. Wilson Brown Card

Think Like Sue M. Wilson Brown

- Sue Brown fought tirelessly for the rights of all African Americans, but especially for Black women. Discuss reasons for this focus combined with her fight for women's suffrage.
- The NAACP pledged "to promote equality of rights and eradicate caste or race prejudice among citizens of the United States ... to increase their opportunities for securing justice in the courts, education for their children, employment according to their ability." Why do you think Brown and her husband would want to open a chapter in Des Moines?



Sue M. Wilson Brown (1877-1941)

Sue Wilson Brown was born in Virginia, but graduated from Oskaloosa High School, and moved to Des Moines. Brown dedicated her life to improving the status of African Americans on both a state and national level and to women's suffrage. She founded the Des Moines League of Colored Women Voters in 1912 and the Des Moines Mary Church Terrell Club. As president of the Iowa Federation of Colored Women's Clubs from 1915 to 1917, Brown worked with the Polk County Suffrage Association to further the cause. She and her husband established a Des Moines chapter of the National Association for the Advancement of Colored People (NAACP) and Brown became the first female president of this chapter in 1925.

Think Like... a Geographer Card

Think Like a Geographer

A person who studies the environment and how it impacts people.

- Describe details about this location. What do you notice that can help figure out where this place is located? What is unique?
- Why would people move to or leave this place?
- How would people travel to this location? How has traveling to this location changed over time?
- Describe details about people who live here and how they impact the location? How does the location impact the people who live there?



Ira Cook (1821-1902)


Much like how a geographer studies the land, a land surveyor is someone who measures land areas in order to determine boundaries for settlers to purchase. Ira Cook was one of many lowans to receive a contract from the government to be a land surveyor when lowa territory had to be measured. Cook endured tough conditions, long journeys by foot and wagon and harsh weather from 1849-1853 as he crossed the state measuring the land. He was elected mayor of Des Moines, lowa, in 1861 and later moved to Washington, D.C., to become Deputy United States Revenue Collector in 1864.

Think Like... an Economist Card

Think Like an Economist

A person who studies the ways people make a living.

- Describe the people in relation to the location. What jobs or occupations do you think people had? Why do you say that? How do you think they met their needs and wants?
- How do decisions made by individuals affect themselves and the economy?
- How do decisions made by businesses affect people?
- How do jobs impact people and the economy? Describe what happens when jobs are lost.



Voltaire Twombly (1842-1918)

Voltaire P. Twombly was elected Treasurer of lowa in January 1885. The treasurer officially oversees the state's revenue and finances. He served three terms in the position before stepping down in 1891. Not only was Twombly financially savvy, he also was a war hero. During the Battle of Fort Donelson during the Civil War, he picked up and carried his regiment's national colors after three other members of his regiment were killed or incapacitated by Confederate fire while attempting to secure the flag. Twombly received a Medal of Honor in 1897 for his heroic deeds during the battle.

Think Like... a Historian Card

Think Like a Historian

A person who explains changes that happened in the past.

- What happened in the past? Why is it important to understand what has happened in the past?
- How did past decisions or actions significantly transform people's lives?
- What has changed or stayed the same over time? Who benefited from the change? Why? Who did not benefit? Why?
- Who or what made changes happen? Who supported the change? Who didn't? Why?



Louise Noun (1908-2002)


Louise Frankel Rosenfield Noun spent her life preserving and sharing lowa history. She was born in Des Moines to Meyer Rosenfield, owner of the Younker's department store, and Rose Frankel Rosenfield, a suffrage-supporting mother. Noun and Mary Louise Smith, the former chair of the Republican National Committee, worked together to found the lowa Women's Archives at the University of lowa Main Library. The archives include important manuscripts and papers which record women's history in lowa. Louise Noun also authored numerous books and papers regarding feminist history in lowa.

Think Like... a Political Scientist Card

Think Like a Political Scientist

A person who studies governments and how they work.

- What problems might people have faced in this society?
- What rights do people have? What rights are people missing?
- What might lead to people being treated fairly? What might lead to people being treated unfairly?
- What information can be gathered about trends at this location or time period that might change or impact the future?



George Gallup (1901-1984)

A native of Jefferson, Iowa, and graduate of the University of Iowa, George Gallup invented the now famous Gallup Poll. The Gallup Poll is a method of survey sampling (asking different people the same question for their answers) to help figure out public opinion. Polls are important for elections and helpful for political scientists. The first instance of using the Gallup Poll for politics was the 1932 campaign of Gallup's mother-in-law, Ola Babcock Miller, who successfully ran for Iowa Secretary of State.

Think Like... a Journalist Card

Think Like a Journalist

A person who tells others about the story.

- What are the major headlines of this historical topic?
- What people would you want to interview? What questions would you ask?
- What details are needed to tell this particular story to people not from this area?
- Why is it important to share news about what is happening at this time period or this location?



George Mills (1906-2003)

There was not a story developing within the lowa Capitol's hallways or chambers that George Mills did not cover for *The Des Moines Register* newspaper. Mills covered events and political news at the capitol building from 1943-1971 and later served as a reporter for television station WHO-TV. From 1943 to 1954, Mills was also the lowa correspondent for *Time*, *Life* and *Fortune* magazines, writing lowa stories for a national audience.

Iowa Core Social Studies Standards Chart

| No. | Description | Read lowa History | Read Aloud | History Mystery | Think Like |
|----------|--|-------------------------|---------------|--------------------|---------------|
| SS.5.1. | Identify the disciplinary concepts and ideas associated with a compelling question. | | | | |
| SS.5.2. | Use supporting questions to help answer the compelling question in an inquiry. | X | | | |
| SS.5.3. | Determine the credibility of multiple sources. | X | | | |
| SS.5.4. | Identify evidence that draws information from multiple perspectives and sources in response to a compelling question. | X | | | |
| SS.5.5. | With teacher direction, construct responses to compelling questions supported by reasoning and evidence. | | | | |
| SS.5.6. | Identify challenges and opportunities when taking action to address problems, including predicting possible results. | | | | |
| SS.5.7. | Use a range of consensus-building and democratic procedures to make decisions about and act on civic problems in the classroom. | | | | |
| SS.5.8. | Analyze how rights and laws influence interactions between groups in society. | | Х | | |
| SS.5.9. | Analyze the strategies that a variety of demographic groups have used to ensure their rights. | | Х | | |
| SS.5.10. | Describe how the Declaration of Independence and the Constitution impact the decisions of government, society, and/or communities. (21st century skills) | | х | | |
| SS.5.11. | Explain the processes people use to change rules and laws in the classroom, school, government, and/or society. (21st century skills) | | Х | Х | |
| SS.5.12. | Describe how laws, rules and processes have changed over time in order to restrict, protect, or extend rights. (21st century skills) | | Х | Х | |
| SS.5.13. | Describe how goods and services are produced and distributed domestically and globally. | | | | |
| SS.5.14. | Explain how various levels of government use taxes to pay for the goods and services they provide. | | | | |
| SS.5.15. | Explain how trade impacts relationships between countries. | | | | |
| SS.5.16. | Demonstrate ways to monitor how money is spent and saved. (21st century skills) | | | | |
| SS.5.17. | Give examples of financial risks that individuals and households face. (21st century skills) | | | | |
| SS.5.18. | Investigate ways that personal information is fraudulently obtained. (21st century skills) | | | | |
| SS.5.19. | Create geographic representations to illustrate how cultural and environmental characteristics of a region impacted a historical event. | | | | |
| SS.5.20. | Analyze how rules and laws encourage or restrict human population movements to and within the United States of America. | | Х | | |
| SS.5.21. | Describe the connections between historical developments that occurred within the same time period. | | | Х | |
| SS.5.22. | Explain how economic, political, and social contexts shaped people's perspectives at a given time in history. | | | | X |
| SS.5.23. | Using information from within a primary source, infer the intended audience, purpose, and how the creator's intended audience shaped the source. | | | Х | |
| SS.5.24. | Explain probable causes and effects of historical developments. | X | | | |
| SS.5.25. | Develop a claim about the past and cite evidence to support it. | X | | | |
| SS.5.26. | Analyze lowa's role in civil rights history. | | | Х | Х |

Iowa Core Literacy Standards Chart

| No. | Description | Read lowa History | Read Aloud | History Mystery | Think Like |
|--------|--|-------------------------|---------------|--------------------|---------------|
| RL.5.2 | Determine a theme of a story, drama, or poem from details in the text, including how characters in a story or drama respond to challenges or how the speaker in a poem reflects upon a topic; summarize the text. | | X | | |
| RL.5.3 | Compare and contrast two or more characters, settings, or events in a story or drama, drawing on specific details in the text (e.g., how characters interact). | | X | | |
| RI.5.2 | Determine two or more main ideas of a text and explain how they are supported by key details; summarize the text. | X | Х | | |
| RI.5.3 | Explain the relationships or interactions between two or more individuals, events, ideas, or concepts in a historical, scientific, or technical text based on specific information in the text. | Х | X | | |
| RI.5.5 | Compare and contrast the overall structure (e.g., chronology, comparison, cause/effect, problem/solution) of events, ideas, concepts, or information in two or more texts. | | X | | |
| W.5.1 | Write opinion pieces on topics or texts, supporting a point of view with reasons and information. Introduce a topic or text clearly, state an opinion, and create an organizational structure in which ideas are logically grouped to support the writer's purpose. Provide logically ordered reasons that are supported by facts and details. Link opinion and reasons using words, phrases, and clauses (e.g., consequently, specifically). Provide a concluding statement or section related to the opinion presented. | x | | | |
| W.5.2 | Write informative/explanatory texts to examine a topic and convey ideas and information clearly. Introduce a topic clearly, provide a general observation and focus, and group related information logically; include formatting (e.g., headings), illustrations, and multimedia when useful to aiding comprehension. Develop the topic with facts, definitions, concrete details, quotations, or other information and examples related to the topic. Link ideas within and across categories of information using words, phrases, and clauses (e.g., in contrast, especially). Use precise language and domain-specific vocabulary to inform about or explain the topic. Provide a concluding statement or section related to the information or explanation presented. | x | | | |
| W.5.8 | Recall relevant information from experiences or gather relevant information from print and digital sources; summarize or paraphrase information in notes and finished work, and provide a list of sources. | Х | | | |
| W.5.9 | Draw evidence from literary or informational texts to support analysis, reflection, and research. a. Apply grade 5 Reading standards to literature (e.g., "Compare and contrast two or more characters, settings, or events in a story or a drama, drawing on specific details in the text [e.g., how characters interact]"). b. Apply grade 5 Reading standards to informational texts (e.g., "Explain how an author uses reasons and evidence to support particular points in a text, identifying which reasons and evidence support which point[s] | x | | | |

^{*}Only Iowa Core Literacy Standards applied in the Goldie's History Kit are listed.

Goldie's History Kit Inventory List

Goldie's History Kit - Government, Democracy and Laws Manual

Book 1: The Constitution Decoded: A Guide to the Document that Shapes Our Nation by Katie Kennedy

Book 2: The U.S. Constitution: Why It Matters to You by Moira Rose Donohue

Book 3: Equality's Call: The Story of Voting Rights in America by Deborah Diesen

Book 4: Rescuing the Declaration of Independence: How We Almost Lost the Words that Built America by Anna Crowley Redding

Book 5: *Unite or Die: How Thirteen States Became a Nation* by Jacqueline Jules

History Mystery Object Photos

- Caucus Ballot Container
- Iowa Caucus Information Folder
- Iowa Supreme Court Judicial Robe
- Iowa State Senate and House of Representatives Gavels
- Women's Suffrage Sash
- Candidate Business Card
- Election Returns Dance Poster

7 Think Like... Cards

- Alexander Clark
- Sue M. Wilson Brown
- Ira Cook Geographer
- Voltaire Twombly Economist
- Louise Noun Historian
- George Gallup Political Scientist
- George Mills Journalist

USB Flash Drive

- Student Worksheets and Vocabulary Cards
- Read Iowa History Primary Sources
- Photos of History Mystery Objects
- Digital Version of Think Like... Cards
- Digital Version of Government, Democracy and Laws Educator Manual

Goldie's History Kit Container