



Buxton: A Lost Utopia





STUDENT MATERIALS

Table of Contents

Read Iowa History
Postcard View of Center Street
• Photo Postcard, Center Street in Buxton, 1908
Worksheet, Analyze a Source
Bluff Creek Township
• Plat Map, Bluff Creek Township
Monroe Mercantile Company7
Photograph, Monroe Mercantile Store,1911
 Photograph, Interior of Monroe Mercantile Store, 1911
Photograph, Monroe Mercantile Employees, 1911
"As I Remember" by Minnie London
• Excerpt, "As I Remember" by Minnie London
• Worksheet, Make a Claim
Assessment
Worksheet
• Journal Entry
History Mystery15
History Mystery Worksheet
Vocabulary Cards

READ IOWA HISTORY

STUDENT MATERIALS

Buxton: A Lost Utopia

LESSON PLAN FOR SUPPORTING QUESTION

How was Buxton a unique community?





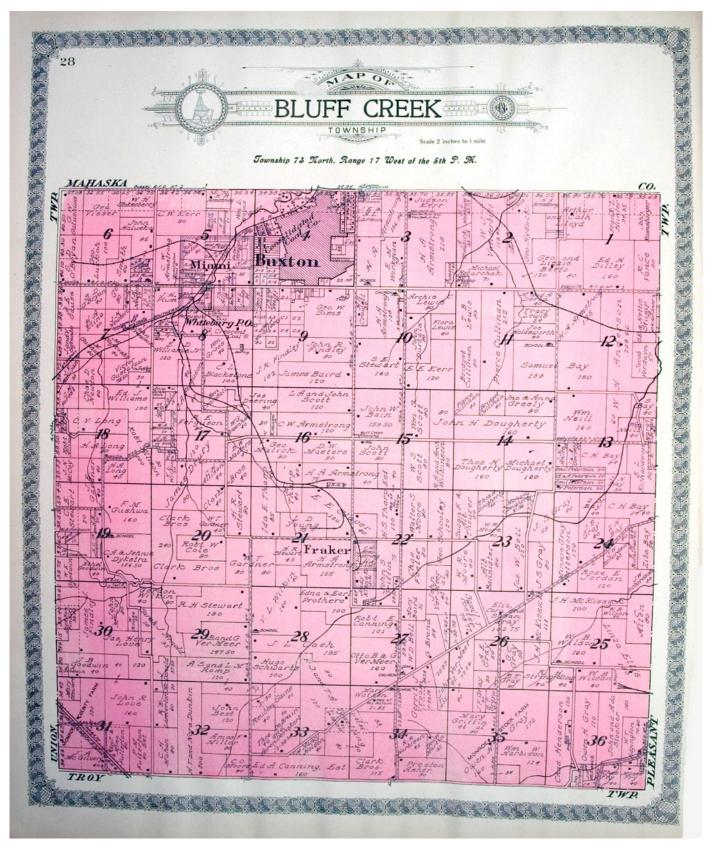


Center Street was also known as "coal chute hill." Large wagons were loaded with coal from train cars at the bottom of the hill and then pulled up to the chute at the top of the hill. Then people pulled their horse-drawn wagons under the chute, filled the wagon with coal and brought it to their homes or businesses. *Courtesy of State Historical Society of Iowa, 1908*




Type of Sources (circle one)						
Text	Image	Мар	Video	Othe	r:	
	Source Title		Creator(s)		Date Created or Published	
1. Describe what you see in the image. Who is in the image? What are they doing?						
2. Who is the photographer's intended audience? Why do you think this photo was taken?						
3. What	t questions does this	s photo leac	d you to ask?			

Bluff Creek Township (Buxton) Map, 1919



This plat map shows more information about geographic features around Buxton. Iowa is divided into 99 counties. Each county is divided into townships, and each township is divided into numbered sections that are usually one square mile. *Courtesy of University of Iowa Libraries and Archives, "Standard Atlas of Monroe County Iowa," Geo. A. Ogle & Co., 1919*




Monroe Mercantile was the Consolidation Coal Company's company store. The original Monroe Mercantile building was destroyed by fire on February 21, 1911. This photograph is of the building's reopening. *Courtesy of State Historical Society of Iowa, 1911*

Inside Monroe Mercantile Company Store, 1911



Monroe Mercantile was the Consolidation Coal Company's company store. The original Monroe Mercantile building was destroyed by fire on February 21, 1911. This photograph is of the building's reopening. *Courtesy of State Historical Society of Iowa, 1911*



This photograph shows employees at the Monroe Mercantile Company in Buxton. *Courtesy of State Historical Society of Iowa, 1911*



This 1940 article was written by Minnie London, who first moved to Muchakinock as a bride and then to Buxton a few years later. London writes of her life as a coal miner's wife. *Courtesy of University of Northern Iowa, London, Minnie, "As I Remember," Explorations in Iowa History Project, 1940*

The Y.M.C.A was a large three story structure built diagonally across from the **company store**. It was built expressly for the colored miners, and when they seemed reluctant to take advantage of the opportunity, the Supt. indicated that he would turn it over to the white people. Our people, after reconsideration, pledged cooperation and then a very efficient secretary in the person of L.E. Johnson was engaged.

The first floor of the building contained officed and recreation rooms. The second a spacious auditorium with stage and dressing rooms. The third floor was occupied by rooms for the many secret orders. To the north of the large building was a smaller building containing a swimming pool for the younger group with their own secretary.

The Langlois sisters, better known as the French Women, displayed moving pictures every night, which afforded a very enjoyable recreation for the miners and families. Road shows as well as moving pictures were featured in the auditorium. Among them East Lynne and the Count of Monte Christo.

Among the many noted Negroes who entertained packed houses were: Hallue Q. Brown, Booker T. Washington, Blind Boone and Roscoe Conklin Simmons.

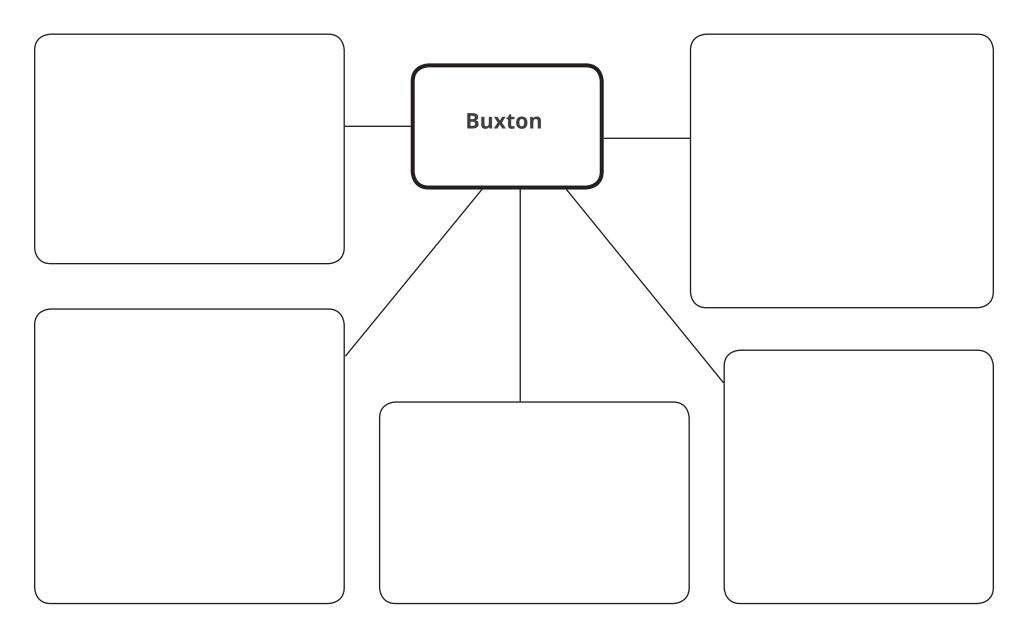
I must not forget to relate to you about the roller skating rinks and the added recreation it afforded the younger folks, and I might add some older ones too. You ought to have seen how these boys and girls did skate! The jolting jitterbug of today was a mild comparison.



Was Buxton successful, according to Minnie London? Cite evidence from sources.


Claim	
Supporting Evidence from	(Source).
Supporting Evidence from	(Source).
Supporting Evidence from	(Source).

Assessment: How was Buxton a unique community?



Assessment: Journal Entry

How was Buxton a unique community?



HISTORY MYSTERY

STUDENT MATERIALS

Buxton: A Lost Utopia







2ND GRADE

Analyze an Object

1. What does it look like?	4. Do you see any signs of wear?
Think about size, shape and color.	Does it mean anything about how the object was used?
2. What is the object made from?	5. What year or time period do you think it is from?
Is it one or more materials combined?	Why do you think it was from that year?
3. Is there any writing or details?	6. Who is the owner?
If yes, what does it tell you about the object?	Write a brief description of the owner.
1. What does it look like?	4. Do you see any signs of wear?
Think about size, shape and color.	Does it mean anything about how the object was used?
2. What is the object made from?	5. What year or time period do you think it is from?
Is it one or more materials combined?	Why do you think it was from that year?
3. Is there any writing or details?	6. Who is the owner?
If yes, what does it tell you about the object?	Write a brief description of the owner.
	Think about size, shape and color. 2. What is the object made from? Is it one or more materials combined? 3. Is there any writing or details? If yes, what does it tell you about the object? 1. What does it look like? Think about size, shape and color. 2. What is the object made from? Is it one or more materials combined? 3. Is there any writing or details?

3	1. What does it look like? Think about size, shape and color.	4. Do you see any signs of wear? Does it mean anything about how the object was used?		
	2. What is the object made from? Is it one or more materials combined?	5. What year or time period do you think it is from? Why do you think it was from that year?		
	3. Is there any writing or details? If yes, what does it tell you about the object?	6. Who is the owner? Write a brief description of the owner.		
4	1. What does it look like? Think about size, shape and color.	4. Do you see any signs of wear? Does it mean anything about how the object was used?		
	2. What is the object made from? Is it one or more materials combined?	5. What year or time period do you think it is from? Why do you think it was from that year?		
	3. Is there any writing or details? If yes, what does it tell you about the object?	6. Who is the owner? Write a brief description of the owner.		
5	1. What does it look like? Think about size, shape and color.	4. Do you see any signs of wear? Does it mean anything about how the object was used?		
	2. What is the object made from? Is it one or more materials combined?	5. What year or time period do you think it is from? Why do you think it was from that year?		
	3. Is there any writing or details? If yes, what does it tell you about the object?	6. Who is the owner? Write a brief description of the owner.		



I		I		
I			I	ļ
	operated by the company.		I	ļ
	need for daily life. The store was owned and		I	ļ
I	such as food, clothing, tools and other supplies that the employees of a company			ļ
I	A store selling a wide variety of products		Being one of a kind; unlike anything else.	ļ
	Company Store		l supinU	ļ
L		1	L	
Г		٦	г — — — — — — — — —	Ţ
I			I	ļ
I	like locomotives.		I	ļ
	bronde neut and power for handling and steam engines found in places			ļ
	from deep underground. Coal was burned to provide heat and power for furnaces in		l l biece of land.	ļ
The act of people working to dig out coal		A map drawn to scale showing the divisions		
I	gniniM IsoJ	1	l qeM tel9	