Goldie's Object Search

Can you help Goldie the Goldfinch find these objects? While exploring the exhibits during your visit, look for the objects in the photos to help learn about lowa's past.

Directions

- Each exhibit has 4-5 selected objects to find.
- While exploring each exhibit, search for the objects in the photos.
- A Goldie's Tweet, like the image on the right, will be found next to the selected objects.
- Read the tweet to discover additional information and discuss the questions.



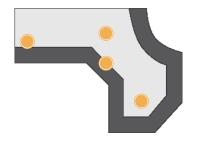
Look for Goldie Tweet signs while in the exhibits to learn more!

Museum Manners

Museums are unique public places, like libraries and classrooms. In order to keep your group and our objects safe, please review and follow these museum expectations.

- Please walk and do not run.
- Take your time no need to rush.
- Stay with your group at all times.
- Hands to your side. Please do not touch any objects.
- Use inside voices while in the museum.
- No food or drink in the exhibits.
- Flash photography is allowed, unless otherwise noted.

Mammoth: Witness to Change - 1st Floor



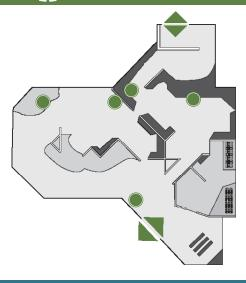








Delicate Balance - 1st Floor





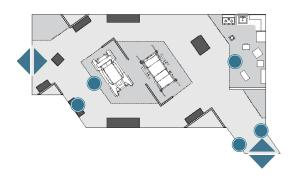








lowa History 101 - 1st Floor













lowa and the Civil War - 1st Floor



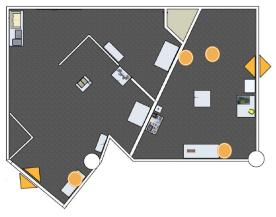








lowa's People & Places - 1st Floor



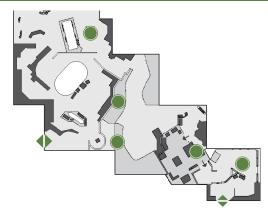








You Gotta Know the Territory - 2nd Floor





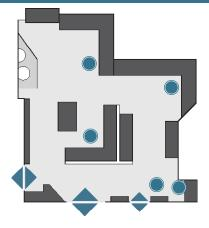








Riding Through History - 2nd Floor





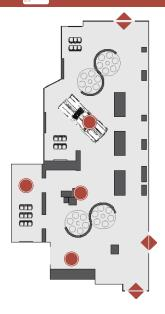








Hollywood in the Heartland - 2nd Floor



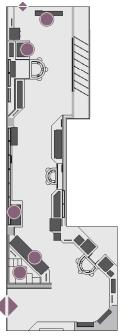








◉ Visible Vault - 2nd Floor













Additional Questions



What was your favorite object? Why?



What was your favorite exhibit? Why?



What new facts did you learn about lowa history? Why were those facts interesting?



What would you like to learn more about? Why?



What information will you share with your friends and family? Why?

